

Product Characteristics | Functions

The icons can be found on the intro pages of each product group.

Display



Easy to read Large LED temperature display for



actual value and setpoint (display resolution 0.1 °C)



Several values at a glance

Large Multi-Display (LED), easy to read across the room, for actual value and up to 3 setpoints: warning functions, high temperature cut-off, pump stages (display resolution 0.01/0.1 °C)



A perfect view

Ample, easy to read VFD Comfort display for simultaneous display of 3 values: warning functions, high temperature cutoff, pump stages (display resolution 0.01 °C)



Additional plain text information

Comfortable LCD dialog display for interactive operation with plain text display, backlit



Pump stage

Illuminated bar display for pump stages

Operation

1	-	2	Ξ.	1
	-	2	-	-

Comfortable and detailed

Comfortable keypad with additional menu functions for pump stages, calibration, control parameters, programmer, warnings etc.



PID 3

Time-saving

Comfortable and simple operation for setpoint adjustment

Temperature Control

Precise PID 1

PID Temperature control with set control parameters, temperature stability ±0.02...±0.2 °C

Highly precise

PID2 PID Temperature control with drift compensation and adjustable control parameters, temperature stability ±0.01...±0.02 °C

For higher demands

PID Temperature control with drift compensation and adjustable parameters, improved temperature stability for external applications, temperature stability ±0.01 °C internal, <±0.1 °C external

ICC

For perfect results 'Intelligent Cascade Control', automatic &

self optimizing adjustment of PID control parameters, temperature stability ±0.005 °C internal, <±0.05 °C external

Full control CF





Direct control from external

application External Pt100 sensor connection for highly precise measurement and control directly in the external application

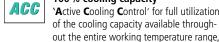


Highest measuring accuracy 'Absolute Temperature Calibration' for compensation of a temperature difference, 3-point calibration

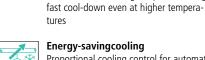
Refrigeration Technology



Consistent cooling capacity Easily removable venting grid for quick and easy dust removal



100% cooling capacity 'Active Cooling Control' for full utilization of the cooling capacity available through-



Energy-savingcooling

Proportional cooling control for automatic adjustment of cooling power or temporary switch-off of compressor as needed to save up to 90% energy in comparison to unregulated refrigeration units



Condensation and ice protection

A heated cover plate prevents condensation or ice build-up in the bath

Technical Features



Clever pump system

Reliable and consistent pump capacity, electronically adjustable pump stages



Serial connection

RS232 interface for PC connection, e.g. for data communication and recording of measured values



Connection compliant to standard

Combined RS232/RS485 interface for serial data transmission according to EIA-485 industry standard (2-wire bus technology), upgradeable with Profibus DP



Connection of additional equipment Stakei connections for solenoid valve, HSPbooster pump and HST booster heater



Easy program control

Integrated programmer for the execution of time and temperature dependent profiles, 1 temperature profile with 10 steps max., with real-time clock



Optimal program control

For the execution of time and temperature dependent profiles, 6 temperature profiles with 60 steps max., with real-time clock

Warning & Safety Functions



Early warning system for low liquid level

Maximum safety for applications, optical and audible alarm, allows user to refill bath fluid before the unit shuts down



Early warning system

for high/low temperature Maximum safety for applications, optical and audible alarm convertible to automated "cut-off" function.



Protective function

Adjustable high temperature cut-off or dry-running protection



Enhanced protective function

Maximum safety, adjustable high temperature cut-off or dry-running protection, additional display of setpoints permits easy and precise adjustments



For flammable bath fluids Class III (FL) according to DIN 12876-1













TopTech | HighTech Circulators

Refrigerated Circulators	. 04
Refrigerated / Heating Circulators	08
Cryo-Compact Circulators	12
Ultra-Low Refrigerated Circulators	14
User Benefits and Helpful Tips	18
Individual Solutions	22
Accessories	24



Heating Circulators	32
Heating Immersion Circulators	36
Heating Circulators	38
User Benefits and Helpful Tips	40
Individual Solutions	44
Accessories	46

Technical Specifications......54

Refrigerated Circulators

4



JULABO circulators and their well proven and reliable technology are valued by users around the world and in all industries. They are designed for day-to-day work in research, material testing or in production.

ulabo

The JULABO range of circulators features functional solutions and has set the benchmark for temperature control technology for decades.

The JULABO range of circulators has the matching equipment for working temperatures to -95 °C. Choose your temperature control solution from two model series: TopTech Series & HighTech Series.

- Models for working temperatures from -95 °C to +200 °C
- All models feature user-friendly, intuitive operation
- Extra bright, easy to read displays
- Quick and highly precise results thanks to state-of-the-art control technology
- Many professional functions for adjusting control parameters, temperature calibration, temperature profiles, etc.
- High heating and cooling capacities for demanding applications
- Powerful circulating pumps, electronically adjustable in steps
- Intelligent warning and safety functions
- Unique early warning system for low liquid level
- Digital and analog interfaces for flexible communication
- Wireless monitoring and operation with WirelessTEMP (accessory)
- Maximum cooling capacity at all temperatures (Active Cooling Control)
- Removable venting grids for quick and easy cleaning
- Energy-saving proportional cooling control (FP Series)
- Heated bath cover plate to prevent condensation or ice build-up
- All parts in contact with the bath fluid are made of stainless steel or high grade plastic


TopTech | HighTech Circulators at a Glance

TopTech



MA Models -50 °C ... +200 °C


Middle class for a broad range of applications





ME Models -90 °C ... +200 °C

Upper middle class with external Pt100 sensor connection



Please refer to the beginning of the brochure for a description of the icons shown above.




HighTech



HE/SE Models -50 °C ... +200 °C

Powerful sophisticated models for demanding applications




Connections for

- ① External Pt100 sensor
- ② RS232/RS485
- ③ Refrigeration unit
- ④ Electronic module (Optional)⑤ Stakei connections (HL/SL)
- © Pump M16x1 male



HL/SL Models -95 °C ... +200 °C

Top class for demanding applications in any environment



Electronic module with analog connections Order No. 8 900 100 Optional for HighTech Series

- Alarm output
- Standby input
- © Analog interface with one input and two outputs for external programming, flow sensor, pressure sensor or temperature recorder, freely scalable (current/voltage)



Refrigerated Circulators



TopTech Series

for working temperatures from -50 °C to +200 °C

Refrigerated / heating circulators of the TopTech Series are designed for demanding applications. They feature increased functionality and additional warning and safety functions.

Models with MA circulator

- PID2 temperature control, stability ±0.02 °C
- ATC 3-point calibration
- RS232 interface
- Early warning system for low liquid level and high/low temperature
- Pump capacity electronically adjustable
- Protection class III according to DIN 12876-1



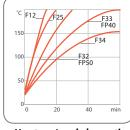
Cool-down time

Bath fluid: thermal

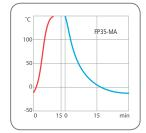
F25, F33,

F32

FP50



Heat-up/cool-down time Bath fluid: thermal



	Order No.	Model	Working temperature range °C	Temp. stab. °C	Heat. cap. kW	Cooling (Bath fl +20	luid: e	ethan		ŀ0 °C	Pump ca Flow rate I/min.	pacity e / Pressure bar	Bath opening/ Bath depth $W \times L/D$ cm	Fill. vol. liters	Dimensions W × L × H cm
	9 153 612	F12-MA	-20 +200	±0.02	2	0.16 0	.1 (0.02			11-16	0.23-0.45	13 x 15/13	4.5	20 x 36 x 56
	9 153 625	F25-MA	-28 +200	±0.02	2	0.26 0	.2 (0.06			11-16	0.23-0.45	12 x 14/14	4.5	23 x 42 x 61
	9 153 625N	FN25-MA	-28 +200	±0.02	2	0.26 0	.2 (0.06			11-16	0.23-0.45	12 x 14/14	4.5	23 x 50 x 61
	9 153 632	F32-MA	-35 +200	±0.02	2	0.45 0	.39 (0.15	0.06		11-16	0.23-0.45	18 x 12/15	8	31 x 42 x 64
2	9 153 632N	FN32-MA	-35 +200	±0.02	2	0.45 0	.39 (0.15	0.06		11-16	0.23-0.45	18 x 12/15	8	31 x 50 x 64
	9 153 633	F33-MA	-30 +200	±0.02	2	0.5 0	.32 (0.12	0.03		11-16	0.23-0.45	23 x 14/20	16	36 x 46 x 69
	9 153 634	F34-MA	-30 +150	±0.02	2	0.45 0	.32 (0.14	0.03		11-16	0.23-0.45	24 x 30/15	20	38 x 58 x 62
	9 153 618	FP35-MA	-35 +150	±0.02	2	0.45 0	.39 (0.15	0.05		11-16	0.23-0.45	18 x 12/	2.5	31 x 42 x 64
	9 153 640	FP40-MA	-40 +200	±0.02	2	0.68 0	.5 (0.32	0.17	0.04	11-16	0.23-0.45	23 x 14/20	16	37 x 46 x 69
	9 153 650	FP50-MA	-50 +200	±0.02	2	0.9 0	.8 (0.5	0.32	0.16	11-16	0.23-0.45	18 x 12/15	8	42 x 49 x 70
	water-cooled r	nodel													
	9 153 651	FPW50-MA	-50 +200	±0.02	2	0.9 0	.8 (0.5	0.32	0.16	11-16	0.23-0.45	18 x 12/15	8	42 x 49 x 70

9 153 651 **FPW50-MA** -50 ... +200 ±0.02 2 0.9 0.8 0.5 0.32 0.16 11-16 0.23-0.45 18 x 12/15 8

Included in delivery: 2 barbed fittings each for tubing 8 and 10 mm ID (pump connections M10x1 female)



TopTech Series

for working temperatures from -50 °C to +200 °C

Models with ME circulators allow for a wide range of applications. The units have a connection for an external Pt100 sensor for direct measuring and control in an external application. The VFD Comfort display features easy operation and shows all temperature values on one display.

Additional advantages of models with ME circulator

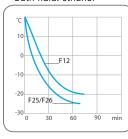
- PID3 temperature control, stability ± 0.01 °C
- VFD Comfort display with simultaneous indication of setpoint and internal and external actual value (resolution 0.01 °C)
- Integrated programmer (1 x 10 steps) with real-time clock
- Illuminated bar display for adjustable pump capacity

Note: FP models feature an energy-saving proportional cooling control.

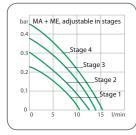


More information on circulators with natural refrigerants at www.julabo.com

Cool-down time Bath fluid: ethanol



Pump capacity Bath fluid: water



	Order No.	Model	Working temperature range °C	Temp. stab. °C	Heat. cap. kW	Coolir (Bath +20	fluid:	ethan		40°C		apacity e / Pressure bar	Bath opening/ Bath depth $W \times L/D$ cm	Fill. vol. liters	Dimensions $W \times L \times H$ cm
	9 162 625	F25-ME	-28 +200	±0.01	2	0.26	0.2	0.06			11-16	0.23-0.45	12 x 14/14	4.5	23 x 42 x 61
2	9 162 625N	FN25-ME	-28 +200	±0.01	2	0.26	0.2	0.06			11-16	0.23-0.45	12 x 14/14	4.5	23 x 50 x 61
	9 162 626	F26-ME	-28 +200	±0.01	2	0.26	0.2	0.06			11-16	0.23-0.45	12 x 14/14	4.5	42 x 42 x 42
	9 162 632	F32-ME	-35 +200	±0.01	2	0.45	0.39	0.15	0.06		11-16	0.23-0.45	18 x 12/15	8	31 x 42 x 64
	9 162 632N	FN32-ME	-35 +200	±0.01	2	0.45	0.39	0.15	0.06		11-16	0.23-0.45	18 x 12/15	8	31 x 50 x 64
	9 162 633	F33-ME	-30 +200	±0.01	2	0.5	0.32	0.12	0.03		11-16	0.23-0.45	23 x 14/20	16	36 x 46 x 69
	9 162 634	F34-ME	-30 +150	±0.01	2	0.45	0.32	0.14	0.03		11-16	0.23-0.45	24 x 30/15	20	38 x 58 x 62
	9 162 640	FP40-ME	-40 +200	±0.01	2	0.68	0.5	0.32	0.17	0.04	11-16	0.23-0.45	23 x 14/20	16	37 x 46 x 69
	9 162 650	FP50-ME	-50 +200	±0.01	2	0.9	0.8	0.5	0.32	0.16	11-16	0.23-0.45	18 x 12/15	8	42 x 49 x 70
	water-cooled m	nodel													
	9 162 651	FPW50-ME	-50 +200	±0.01	2	0.9	0.8	0.5	0.32	0.16	11-16	0.23-0.45	18 x 12/15	8	42 x 49 x 70

Included in delivery: 2 barbed fittings each for tubing 8 and 10 mm ID (pump connections M10x1 female)

Refrigerated Circulators



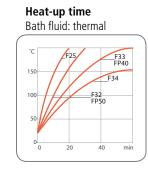
HighTech Series

for working temperatures from -50 °C to +200 °C

The HighTech Series features refrigerated heating circulators with innovative technology for sophisticated applications. The instruments provide powerful, electronically adjustable pressure and suction pumps. The instruments can be used for internal as well as external temperature control applications of closed and open systems.

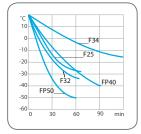
Models with HE circulator

- The ICC Cascade Control guarantees highest precision, stability ±0.01 °C
- VFD Comfort display, simultaneous indication of setpoint and internal and external actual value (resolution 0.01 °C)
- Integrated programmer (1 x 10 steps), real-time clock, RS232
- Powerful pressure and suction pump, electronically adjustable in steps, automatic adjustment of pump capacity to viscosity characteristics



Cool-down time

Bath fluid: ethanol



Order No.	Model	Working temperature range °C	Temp. stab. °C	Heat. cap. kW		fluid:	ethan	ol)	40 °C	Pump c Flow rat I/min.	1 2	re/Suction bar	Bath open./ Bath depth W×L/D cm	Fill. vol. liters	Dimensions $W \times L \times H$ cm
9 212 625	F25-HE	-28 +200	±0.01	2	0.26	0.2	0.06			22-26	0.4-0.7	0.2-0.4	12 x 14/14	4.5	23 x 42 x 64
9 212 625N	FN25-HE	-28 +200	±0.01	2	0.26	0.2	0.06			22-26	0.4-0.7	0.2-0.4	12 x 14/14	4.5	23 x 50 x 64
9 212 632	F32-HE	-35 +200	±0.01	2	0.45	0.39	0.15	0.06		22-26	0.4-0.7	0.2-0.4	18 x 12/15	8	31 x 42 x 66
9 212 632N	FN32-HE	-35 +200	±0.01	2	0.45	0.39	0.15	0.06		22-26	0.4-0.7	0.2-0.4	18 x 12/15	8	31 x 50 x 66
9 212 634	F34-HE	-30 +150	±0.01	2	0.45	0.32	0.14	0.03		22-26	0.4-0.7	0.2-0.4	24 x 30/15	20	38 x 58 x 64
9 212 640	FP40-HE	-40 +200	±0.01	2	0.68	0.5	0.32	0.17	0.04	22-26	0.4-0.7	0.2-0.4	23 x 14/20	16	37 x 46 x 71
9 212 650	FP50-HE	-50 +200	±0.01	2	0.9	0.8	0.5	0.32	0.16	22-26	0.4-0.7	0.2-0.4	18 x 12/15	8	42 x 49 x 72
water-cooled m	iodel														
9 212 651	FPW50-HE	-50 +200	±0.01	2	0.9	0.8	0.5	0.32	0.16	22-26	0.4-0.7	0.2-0.4	18 x 12/15	8	42 x 49 x 72
Included in deli	very: 2 barbed	fittings each fo	or tubing	8 and '	12 mm	ID (p	ump c	onnec	tions N	116x1 ma	ale)				



FP35-HL for external

temperature applications with rapid temperature changes



FN25-HL

FP50-HL

HighTech Series

for working temperatures from -50 °C to +200 °C

The top models with HL circulators offer professional technology and maximum functionality.

Additional advantages of models with HL circulator

- Comfortable user guidance via additional LCD display
- Integrated programmer (6 x 60 steps) with real-time clock
- Combined RS232/RS485 interface
- Temperature display in °C or °F, adjustable
- Stakei connections for connecting a solenoid valve

Note: FP models feature an energy-saving proportional cooling control.

Applications

External temperature control applications, particularly for distillation apparatus and miniplant installations, jacketed reactors, autoclaves, kilo labs, pilot plants etc.

Heat-up/cool-down time Bath fluid: thermal

C FP35-HL 100 50 0 -50 0 15 0 15 min

Pump capacity Bath fluid: water

Order No.	Model Working Temp. Heat. Cooling capacity kW temperature stab. cap. (Bath fluid: ethanol)			Pump ca Flow rat	apacity te / Pressur	e/Suction		Fill. vol.	Dimensions $W \times L \times H$ cm						
		range °C	°C	kW	+20	0	-20	-30 -	40°C	l/min.	bar	bar	$W \times L/D$ cm	liters	
9 312 625	F25-HL	-28 +200	±0.01	2	0.26	0.2	0.06			22-26	0.4-0.7	0.2-0.4	12 x 14/14	4.5	23 x 42 x 64
9 312 625N	FN25-HL	-28 +200	±0.01	2	0.26	0.2	0.06			22-26	0.4-0.7	0.2-0.4	12 x 14/14	4.5	23 x 50 x 64
9 312 632	F32-HL	-35 +200	±0.01	2	0.45	0.39	0.15	0.06		22-26	0.4-0.7	0.2-0.4	18 x 12/15	8	31 x 42 x 66
9 312 632N	FN32-HL	-35 +200	±0.01	2	0.45	0.39	0.15	0.06		22-26	0.4-0.7	0.2-0.4	18 x 12/15	8	31 x 50 x 66
9 312 633	F33-HL	-30 +200	±0.01	2	0.5	0.32	0.12	0.03		22-26	0.4-0.7	0.2-0.4	23 x 14/20	16	36 x 46 x 71
9 312 618	FP35-HL	-35 +150	±0.01	2	0.45	0.39	0.15	0.05		22-26	0.4-0.7	0.2-0.4	18 x 12/	2.5	31 x 42 x 66
9 312 640	FP40-HL	-40 +200	±0.01	2	0.68	0.5	0.32	0.17	0.04	22-26	0.4-0.7	0.2-0.4	23 x 14/20	16	37 x 46 x 71
9 312 650	FP50-HL	-50 +200	±0.01	2	0.9	0.8	0.5	0.32	0.16	22-26	0.4-0.7	0.2-0.4	18 x 12/15	8	42 x 49 x 72
water-cooled n	nodel														
9 312 651	FPW50-HL	-50 +200	±0.01	2	0.9	0.8	0.5	0.32	0.16	22-26	0.4-0.7	0.2-0.4	18 x 12/15	8	42 x 49 x 72

Included in delivery: 2 barbed fittings each for tubing 8 and 12 mm ID (pump connections M16x1 male)

Cryo-Compact Circulators at a Glance

Economy



CF30/CF40 -40 °C ... +150 °C

Basic models for routine and standard applications in the lab



Rear view

Pump connections
RS232 interface

12



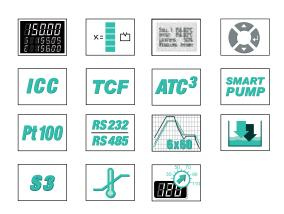
Please refer to the beginning of the brochure for a description of the icons shown above.

HighTech




CF31/CF41 -40 °C ... +200 °C

Superior models for most demanding applications in any environment



Rear view

- ① Pump connections
 ② R\$232/R\$485 interface
- 3 Connection for external
- Pt100 sensor
- ④ Electronic module (Optional)







Applications

External temperature control applications, distillation apparatuses and miniplant installations, especially for installations with limited space, e.g. in fume hoods

Cryo-Compact Circulators

for working temperatures from -40 °C to +200 °C

The Cryo-Compact Circulators of the CF Series provide powerful cooling and heating capabilities in a space-saving, compact design. The instruments feature 2 kW heating capacity and classification III according to DIN 12876-1. The Cryo-Compact Circulators have pump connections for external temperature control applications and a bath opening for temperature control of small objects.

Cryo-Compact Circulators, CF Series

- Extra compact dimensions for space saving installation
- Cooling capacities up to 470 W
- Permissible ambient temperature up to +40 °C
- Splash-proof keypad
- Pump connections for external temperature control applications
- Internal bath to immerse small objects, e.g. temperature sensors

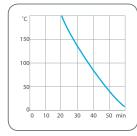
Heat-up/cool-down time Bath fluid: thermal

Cool-down time

Bath fluid: ethanol

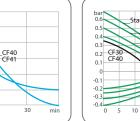
-10 -20 CF30 CF31


-30



0

Pump capacity Bath fluid: water





Order No.	Model	Working temperature range °C	Temp. stab. °C	Heat. cap. kW	Cooling ca (Bath fluid +20 0			Flow rate / Pressure / Suction		Bath opening/ Bath depth W \times L/D cm	Fill. vol. liters	Dimensions W \times L \times H cm
		runge e	C		120 0	20 30 C	l/min.	bar	bar	W X EI D GII	inters	
9 400 330	CF30	-30 +150	±0.03	2	0.32 0.25	0.15	15	0.35		16 x 3/14	3.5	24 x 46 x 40
9 400 340	CF40	-40 +150	±0.03	2	0.47 0.4	0.28 0.12	15	0.35		19 x 3/19	5.5	28 x 46 x 46
9 400 331	CF31	-30 +200	±0.02	2	0.32 0.25	0.15	22-26	0.4-0.7	0.2-0.4	16 x 3/14	3.5	24 x 46 x 40
9 400 341	CF41	-40 +200	±0.02	2	0.47 0.4	0.28 0.12	22-26	0.4-0.7	0.2-0.4	19 x 3/19	5.5	28 x 46 x 46

Included in delivery: 2 barbed fittings each for tubing 8 and 12 mm ID (pump connections M16x1 male)

Ultra-Low Refrigerated Circulators



| F70-ME

TopTech Series

Models with ME circulator

- Compact design

for working temperatures from -90 °C to +100 °C

with bath opening for internal/external applications

of internal and external temperature applications.

The Ultra-Low Refrigerated Circulators of the TopTech Series are equipped with a dual-stage cascade refrigeration system for continuous operation

- Heated bath cover plate to prevent condensation or ice build-up

- Pressure pump up to 0.45 bar, electronically adjustable in steps - ACC Active Cooling Control across the entire temperature range


Note: FP models feature an energy-saving proportional cooling control.



Applications

Freezing point determination, calibration at low temperatures, petroleum testing, ultra-low temperature control for cell cultivation

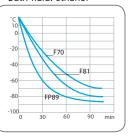
Bath fluid: thermal

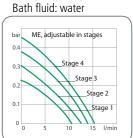


Pump capacity

Cool-down time Bath fluid: ethanol

Heat-up time





Order No.	Model	Working temperature	Temp. stab.	Heat. cap.		ng cap fluid: e					Pump cap Flow rate	oacity / Pressure	Fill. vol.	Dimensions W \times L \times H cm
		range °C	°C	kW	+20	0	-20	-40	-60	-80 °C	l/min.	bar	liters	
9 162 670	F70-ME	-70 +100	±0.02	1.3	0.34	0.22	0.17	0.13	0.07		11-16	0.23-0.45	4.5	42 x 54 x 71
9 162 681	F81-ME	-81 +100	±0.02	1.3	0.45	0.38	0.36	0.32	0.27	0.07	11-16	0.23-0.45	6.5	50 x 58 x 88
9 162 689	FP89-ME	-90 +100	±0.02	1.3	1.0	0.92	0.88	0.75	0.58	0.20	11-16	0.23-0.45	8	55 x 60 x 90

Included in delivery: 2 barbed fittings each for tubing 8 mm and 12 mm ID (pump connections M16x1 male)









HighTech Series

for working temperatures from -91 °C to +200 °C with bath opening for internal/external applications

The Ultra-Low Refrigerated Circulators of the HighTech Series with HL or SL circulator feature powerful pressure and suction pumps. The instruments provide the entire variety of functions of the professional HighTech Series of circulators.

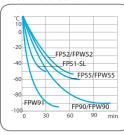
Models with HL, SL circulator

- Energy-saving proportional cooling control
- ACC Active Cooling Control across the entire temperature range
- Heated bath cover plate to prevent condensation or ice build-up
- Pressure and suction pump up to 1.1 bar pressure difference, electronically adjustable in steps
- SL models with a heating capacity of 3 kW for rapid heat-up


Bath opening

Model	Bath opening/Bath depth $W \times L/D$ cm
F70	12 x 12/13
FP51	18 x 12/20
F81, FP89	13 x 15/16
FP(W)52/55/90/91	28 x 23/22

Cool-down time Bath fluid: ethanol



Pump capacity Bath fluid: water



Order No.	Model	Working temperature range °C	Temp. stab. °C	Heat. cap. kW		ing cap n fluid: 0	,	ol)	-60) -80 °C	Pump ca Flow rate	pacity e / Pressure bar	Fill. vol. liters	Dimensions W×L×H cm	
9 352 751	FP51-SL	-51 +200	±0.05	3	2.0	1.5	1.0	0.26			22-26	0.4-0.7	bar 0.2-0.4	11	46 x 55 x 89
9 352 752	FP52-SL	-60 +100	±0.05	3	3.0	2.8	1.6	0.65	0.1		22-26	0.4-0.7	0.2-0.4	24	59 x 76 x 116
9 352 755	FP55-SL	-60 +100	±0.05	3	5.2	4.1	2.2	0.70	0.13		22-26	0.4-0.7	0.2-0.4	27	85 x 76 x 116
9 312 681	F81-HL	-81 +100	±0.02	1.3	0.45	0.38	0.36	0.32	0.27	0.07	22-26	0.4-0.7	0.2-0.4	6.5	50 x 58 x 89
9 312 689	FP89-HL	-90 +100	±0.02	1.3	1.0	0.92	0.88	0.75	0.58	0.20	22-26	0.4-0.7	0.2-0.4	8	55 x 60 x 92
9 352 790	FP90-SL	-90 +100	±0.05	3	1.8	1.7	1.6	1.35	0.75	0.15	22-26	0.4-0.7	0.2-0.4	22	59 x 76 x 116
water-cooled	models														
9 352 753	FPW52-SL	-60 +100	±0.05	3	3.0	2.8	1.6	0.65	0.1		22-26	0.4-0.7	0.2-0.4	24	59 x 76 x 116
9 352 756	FPW55-SL	-60 +100	±0.05	3	5.5	4.1	2.2	1.0	0.13		22-26	0.4-0.7	0.2-0.4	27	59 x 76 x 116
9 352 791	FPW90-SL	-90 +100	±0.05	3	1.8	1.7	1.6	1.35	0.75	0.15	22-26	0.4-0.7	0.2-0.4	22	59 x 76 x 116
9 352 793	FPW91-SL	-91 +100	±0.2	3	4.5	4.1	3.7	3.1	2.0	0.75	22-26	0.4-0.7	0.2-0.4	22	85 x 76 x 116

Included in delivery: 2 barbed fittings each for tubing 8 mm and 12 mm ID (pump connections M16x1 male)

0

Ultra-Low Refrigerated Circulators



HighTech Series


for working temperatures from -95 °C to +150 °C with filling port upgradeable with additional heating and pump capacity for external control only

Ultra-Low Refrigerated Circulators with SL circulator impress with their high heating, cooling and pump capacities for external temperature control applications.

- Cooling capacities up to 5.5 kW, heating capacity of 3 kW
- Insulated filling port (70 mm Ø)
- Heated bath cover plate to prevent condensation or ice build-up
- Upgradeable with booster heater and booster pump
- FPW Series provide cooling water connections
- Pressure and suction pump up to 1.1 bar pressure difference, electronically adjustable in steps

Note: FP models feature an energy-saving proportional cooling control.

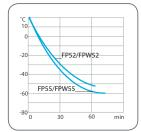




Filling port with insulated cover



Cool-down time Bath fluid: ethanol



Order No.	Model	Working temperature range °C	Temp. stab. °C	Heat. cap. kW		oling ca th fluic) 0		nol)	0 -60 °C		te / Pressur		Fill. vol. liters	Dimensions W×L×H cm
		-								l/min.	bar	bar		
9 352 752N	FP52-SL	-60 +100	±0.05	3	3.0	2.8	1.6	0.65	0.1	22-26	0.4-0.7	0.2-0.4	24	59 x 76 x 116
9 352 755N	FP55-SL	-60 +100	±0.05	3	5.2	4.1	2.2	0.7	0.13	22-26	0.4-0.7	0.2-0.4	27	85 x 76 x 116
9 352 752N150	FP52-SL	-60 +150	±0.05	3	3.0	2.8	1.6	0.65	0.1	22-26	0.4-0.7	0.2-0.4	24	59 x 76 x 116
9 352 755N150	FP55-SL	-60 +150	±0.05	3	5.2	4.1	2.2	0.7	0.13	22-26	0.4-0.7	0.2-0.4	27	85 x 76 x 116
water-cooled mode	els													
9 352 753N	FPW52-SL	-60 +100	±0.05	3	3.0	2.8	1.6	0.65	0.1	22-26	0.4-0.7	0.2-0.4	24	59 x 76 x 116
9 352 756N	FPW55-SL	-60 +100	±0.05	3	5.5	4.1	2.2	1.0	0.13	22-26	0.4-0.7	0.2-0.4	27	59 x 76 x 116
9 352 753N150	FPW52-SL	-60 +150	±0.05	3	3.0	2.8	1.6	0.65	0.1	22-26	0.4-0.7	0.2-0.4	24	59 x 76 x 116
9 352 756N150	FPW55-SL	-60 +150	±0.05	3	5.5	4.1	2.2	1.0	0.13	22-26	0.4-0.7	0.2-0.4	27	59 x 76 x 116

Included in delivery: 2 barbed fittings each for tubing 8 and 12 mm ID (pump connections M16x1 male) FPW models: Cooling water connections G $\frac{34}{7}$ male with barbed fittings for tubing $\frac{1}{2}$ ID





For external applications only

FPW91-SL

Applications

Jacketed, reactors, miniplant installations, kilo labs, process development

Upgradeable for even more heating and pump capacity All models on this double-page are upgradeable (except for F95-SL and FW95-SL).

HST booster heater ① adds 6 kW of heating capacity for a total of 9 kW

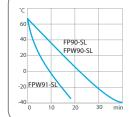
HSP booster pump ② increases pump capacity to 30 l/min or 3 bar max. (reduces cooling capacity by 0.4 kW)

Upgradeable


① with booster heater and② booster pump




Cool-down time Bath fluid: thermal 0



Pump capacity Bath fluid: water





Order No.	Model	Working temperature	Temp. stab.	Heat. cap.	(Bat	h flui	apacit d: etha	anol)			Pump ca Flow rate		e/Suction	Fill. vol.	Dimensions W×L×H cm
		range °C	°C	kW	+20) ()	-20	-40	-60) -80 °C	l/min.	bar	bar	liters	
9 352 790N	FP90-SL	-90 +100	±0.05	3	1.8	1.7	1.6	1.35	0.75	0.15	22-26	0.4-0.7	0.2-0.4	22	59 x 76 x 116
9 352 795N	F95-SL	-95 0	±0.05	3		1.7	1.5	1.3	1.1	0.36	22-26	0.4-0.7	0.2-0.4	22	59 x 76 x 116
9 352 790N150	FP90-SL	-90 +150	±0.05	3	1.8	1.7	1.6	1.35	0.75	0.15	22-26	0.4-0.7	0.2-0.4	22	59 x 76 x 116
water-cooled model	S														
9 352 791N	FPW90-SL	-90 +100	±0.05	3	1.8	1.7	1.6	1.35	0.75	0.15	22-26	0.4-0.7	0.2-0.4	22	59 x 76 x 116
9 352 793N	FPW91-SL	-91 +100	±0.2	3	4.5	4.1	3.7	3.1	2.0	0.75	22-26	0.4-0.7	0.2-0.4	22	85 x 76 x 116
9 352 796N	FW95-SL	-95 0	±0.05	3		1.7	1.5	1.3	1.1	0.36	22-26	0.4-0.7	0.2-0.4	22	59 x 76 x 116
9 352 791N150	FPW90-SL	-90 +150	±0.05	3	1.8	1.7	1.6	1.35	0.75	0.15	22-26	0.4-0.7	0.2-0.4	22	59 x 76 x 116

Included in delivery: 2 barbed fittings each for tubing 8 and 12 mm ID (pump connections M16x1 male) FPW models: Cooling water connections G $\frac{34}{7}$ male with barbed fittings for tubing $\frac{1}{2}$ ID

User Benefits and Helpful Tips



Advantages of JULABO Cooling Systems

- Side panels without vents for ventilation-air cooling: Air intake from the front, air discharge to the rear. Therefore the instruments can be placed right next to each other without affecting performance.
- All refrigerated circulators have an ambient operating limit up to +40 °C
- Automatic shut-down of the refrigeration unit when no cooling is required (exception: F12 refrigeration units)
- Overload protection for refrigeration unit



Full Cooling Capacity while Saving Energy

JULABO refrigerated circulators feature Active Cooling Control technology, which provides full cooling capacity at all times and across the entire working temperature range. All FP models feature proportional cooling power control, which automatically adjusts the cooling capacity. Compared to refrigeration units without proportional control, this results in up to 90 % energy savings.



Detailed Model Designations

The model designations of refrigerated circulators are composed as follows:

- **F** = **F**rigus, Latin for cooling
- **FP** = **P**roportional cooling control, energy-saving
- **FPW** = **W**ater-cooled, alternative for powerful models
 - Advantage: Minimal heat discharge into ambient air and low noise level.
- FP**50** = The **number** following the model designation relates to the approximately lowest achievable temperature (e.g. -**50** °C).
- **FP50-HL** = The **complete model designation** is formed in
 - combination with the circulator (e.g. **HL**).



Heated Bath Cover Plate

Ultra-Low Refrigerated Circulators feature a heated bath cover plate to prevent condensation and ice build-up in the circulator bath. Depending on the model, the instruments are equipped in addition either with an insulated bath cover or an insulated filling port.





Responsibility for the Environment

The refrigerated circulators with natural refrigerants (FN models) contribute to the reduction of the greenhouse effect. The omission of refrigerants containing fluoride conserves the ozone layer and makes a significant contribution to the protection of the atmosphere. In addition, the new FN models have a reduced power consumption resulting in lower CO_2 emissions. This protects the environment and saves the user's money.

Advantages

- High cooling capacities up to 450 W
- Suitable for ambient temperatures up to +40 °C
- ACC Active Cooling Control for maximum cooling capacity
- Powerful recirculating pumps, electronically adjustable
- State-of-the-art control technology for precise results



Maximum Safety

JULABO circulators with natural refrigerants have state-of-the-art technology. When developing the products, safety aspects already received the utmost attention.

The refrigerant cycle is hermetically closed and permanently leak-proof. Furthermore, all electrical components are separated from the refrigerant cycle. Even in case of a highly improbable leakage there is no danger of burning refrigerant. JULABO guarantees maximum safety for units with natural refrigerants – with no practical disadvantages for any application.

- Maximum operational safety
- Refrigeration cycle and electronics are spaced apart
- Virtually no application limitations
- Minimum room size for operation of theses instruments
- is 5 m³ (according to DIN EN 378-1:2008)



Only at JULABO! The electronics of the instrument are outside of the refrigeration area





FN models in our brochure The refrigerated circulators with natural refrigerants are marked in the brochure with the Cool Green Logo. Note: FN Series are available in selected countries only.

Refrigerant R290

FN models use natural refrigerant R290. This refrigerant is a type of hydrocarbon with a very low GWP value (Global Warming Potential) of 3. For comparison, the popular refrigerant R134a has a value of 1300.

Refrigerated Circulators







Always Easy to Read: Brightest Temperature Displays

JULABO circulators offer large, easy-to-read temperature displays. The displayed values can be viewed easily from a long distance, at an angle and in very bright surroundings. This makes it easy to monitor the display during your daily tasks.

LED Display

for 1 actual value and up to 3 setpoints, warning functions, high temperature cut-off, pump stages (display resolution 0.01/0.1 °C)

VFD Comfort Display

for simultaneous display of 3 values, warning functions, high temperature cut-off, pump stages (display resolution 0.01 °C)

LCD Dialog Display

allows for interactive operation with plain text display



Highly Precise Temperature Control Technology Professional and Simple Operation

PID1, PID2 and PID3 temperature controls offer fixed control parameters (Xp, Tn, Tv). The PID2 and PID3 settings can be manually changed to reach an improved temperature stability, especially for external temperature control.

ICC temperature control (Intelligent Cascade Control) provides highly precise temperature control results even for the most demanding applications. With ICC, the PID control parameters are self-optimizing and automatically adjust to the respective application.

The TCF function permits full control of the control dynamics. In addition to accessing the standard control parameters, this function also allows for setting band limit, limit setting, co-speed factor etc.



Intuitive and Integrated Operation

All JULABO products feature a consistent interface design ensuring easy and intuitive instrument operation. As another advantage, keypads are generally splash-proof and easy to clean. Menus allow users to set additional parameters for process optimization such as control parameters, autostart mode, interface configuration etc.



Early Warning System for Low Liquid Level

The JULABO early warning system for low liquid level recognizes fluid losses in the circulator bath and gives an acoustic intermittent tone and an optical signal. Users have the opportunity to refill the bath tank before the built-in low liquid level protection triggers the undesired automatic safety cut-off.



Early Warning System for High/Low Temperature Limits

If the set temperature limits are exceeded or undercut – e.g. caused by an exothermic reaction – the early warning system will trigger audible and optical warnings. High / Low temperature protection with cut-off function: If required, the warning function can be switched to a cut-off function.





Integrated Additional Features and Protection Functions

JULABO circulators and temperature control systems also offer:

- Standby display with automatic self-test
- Monitoring of sensors and sensor temperature differentials
- BlackBox function with error memory for remote diagnosis
- Overload protection for pump motor and refrigeration unit

Integrated Programmer

Many applications require the execution of time and temperature dependent processes. The ME Series and all HighTech circulators feature an integrated programmer. Temperature profiles can be easily programmed, saved, and executed. Continuous loops can be started as needed. In addition, pre-set increases (gradients) can be defined. The real-time clock allows application start-up at a specified time, e.g. heat-up of application prior to the start of the work day.

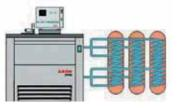
ME, HE, SE Models: HL, SL Models: 1 temperature profile with up to 10 steps 6 temperature profiles with up to 60 steps

External Temperature Control and Measurement

-R in-line Pt100 sensor -R in-line Pt100 sens

> 8 981 003 to 017 8 981 020

External Pt100 sensors M+R in-line Pt100 sensor



External Pt100 sensor

External Temperature Control of Large or several Applications

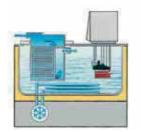
The powerful Ultra-Low Refrigerated Circulators of the HighTech Series with a heating capacity of 3 kW and a maximum pump pressure of 1.1 bar can have capacities increased with:

8 810 012	HST booster heater 6 kW
8 810 015	HSP booster pump 30 l/min or 3 bar max.



Intelligent Pump Systems

The highly efficient circulating pumps provide high pressure and flow rates. The SmartPump electronics has many benefits: The electronically adjustable pump capacity (4 stages) via keypad on one hand. On the other hand, an automatic, electronic adjustment of the pump capacity in response to changes in bath fluid viscosity values for reliable and safe operation even when using high viscosity bath fluids.




Condensation Traps

Ice crystals can form in the bath tank, when bath fluids are exposed to humidity at ultra-low temperatures reducing the lowest achievable temperature. To avoid negative impact on the efficiency of the refrigerated unit, condensation traps are the ideal solution. They were designed to integrate exactly into the filling port or bath opening of the respective model. The humidity condenses in the trap and remains separate from the bath fluid. Simply remove the trapped ice from time to time in order to maintain full performance.

Individual Solutions for Your Application

JULABO provides solutions for individual requirements. JULABO customers have the following options for refrigerated circualtors:



Special inserts

We design and manufacture inserts and racks for sample incubation in the bath. Please contact us for a consultation regarding the insert design and material of construction.

Special bath covers

We design and manufacture bath covers according to your specific information on the geometry of the samples and baths. We will gladly advise you on the design of the bath covers.



Special temperature sensors

We supply external Pt100 sensors according to your specifications. Customer specified sensor length, sensor diameter and connection cable length solutions are available. Ask us about the accuracy class.



More power

Are the pump and heating capacities of our standard products insufficient? Specify the bath fluid flow requirements of your application and we supply the matching booster pump. Specifying the heating rate needed for your application will allow us to calculate the required heating capacity to manufacture an appropriate booster heater.





Special heat exchangers

We design the liquid heat exchanger according to your performance requirements. Simply specify the transmission capacity, the temperature range of the application and the mechanical interfaces to your application. We calculate the required heat exchanger surface and supply your custom-made heat exchanger.



Individual connections and adapters

If you need special adapters to connect our instruments to your application, specify the mechanical interface and we will manufacture the matching adapters.



Special tubing

Do you have special tubing requirements? Specify your bath fluid, the length, inside diameter and the mechanical interfaces of the tubing. We will choose the compatible material and insulation and supply the required tubing.

Refrigerated Circulators Accessories

JULABO Thermal Bath Fluids

JULABO Thermal bath fluids have been carefully chosen after long-term testing. They are ideally suited for all of your temperature control applications guaranteeing safe and reliable operation.

Choosing the proper bath fluid is critical for high performance temperature control. The viscosity, oxidation and heat transfer characteristics of the Thermal fluids are specifically selected for use with JULABO temperature control instruments.

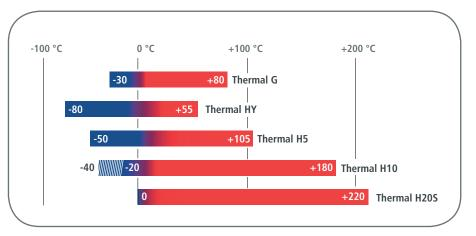
Advantages

- Wide temperature ranges
- Low viscosity
- High stability
- Good heat conductivity
- Minimum odor
- Low corrosion tendency
- Low toxicity
- Long shelf life



Working temperature range Extended temperature range Thermal H10

Working temperature ranges







Makes routine laboratory work easier

JULABO Thermal bath fluids are delivered in containers with a handy drain tap.



JULABO Thermal bath fluids based on silicon ...

... are chemically inert substances which do not affect metals like iron, copper, zinc, aluminum, chrome or nickel. Compared to other fluids, JULABO Thermal fluids have an extraordinarily high dielectric strength. When properly stored, the fluids will last for 12 months and longer as they are not susceptible to climatic influences.

JULABO Thermal bath fluids based on water-glycol ...

... (monoethyleneglycol with anti-corrosion additives) have excellent thermal characteristics and a low viscosity. In addition they provide anti-freeze protection, i.e. they can be applied at temperatures below the freezing point of water.

More information on JULABO Thermal bath fluids ...

... in our brochure 'The Thermal Bath Fluids' at www.julabo.com.



+230 +264 22.3

0.95 -70 +424 +385 light brown

	Thermal H5		Thermal H10		Thermal H2	05
•	Order No. 5 liters	8 940 107	Order No. 5 liters	8 940 115	Order No. 5 liters	8 9
•	Order No. 10 liters	8 940 106	Order No. 10 liters	8 940 114	Order No. 10 liters	8 94
•	Working temperature range °C	-50 +105	Working temperature range °C	(-40) -20 +180	Working temperature range °C	0
	Flash point °C	+124	Flash point °C	>+170	Flash point °C	+23
	Fire point °C	+142	Fire point °C	+220	Fire point °C	+26
•	Viscosity, (kinematic at +20 °C) mm ² /s	5.66	Viscosity, (kinematic at +20 °C) mm²/s	10.8	Viscosity, (kinematic at +20 °C) mm²/s	22.3
•	Density (at +20 °C) g/cm ³	0.92	Density (at +20 °C) g/cm ³	0.94	Density (at +20 °C) g/cm ³	0.95
•	Pour point °C	-100	Pour point °C	<-60	Pour point °C	-70
	Boiling point °C	+288	Boiling point °C	+288	Boiling point °C	+42
•	Ignition temperature °C	+350	Ignition temperature °C	+370	Ignition temperature °C	+38
	Color	clear	Color	clear	Color	light

Extended temperature range: Thermal H10 can be used within the temperature range from -40 °C to +180 °C with circulators of the TopTech and HighTech Series as well as CF31 and CF41.

Refrigerated Circulators Accessories



CR® and Viton® tubing/Tubing insulations

Order No.	Description	Suitable for
8 930 008	1 m CR [®] tubing, 8 mm ID (-30 °C +120 °C)	MA, ME, HE, HL, SL, CF
8 930 010	1 m CR [®] tubing, 10 mm ID (-30 °C +120 °C)	MA, ME
8 930 012	1 m CR $^{\circ}$ tubing, 12 mm ID (-30 °C +120 °C)	HE, HL, SL, CF
8 930 108	1 m Viton [®] tubing, 8 mm ID (-35 °C +200 °C)	MA, ME, HE, HL, SL, CF
8 930 110	1 m Viton $^{\circ}$ tubing, 10 mm ID (-35 °C +200 °C)	MA, ME
8 930 112	1 m Viton $^{\circ}$ tubing, 12 mm ID (-35 °C +200 °C)	HE, HL, SL, CF
8 930 410	1 m insulation for tubing 8 mm or 10 mm ID	CR [®] and Viton [®] tubing
8 930 412	1 m insulation for tubing 12 mm ID	CR [®] and Viton [®] tubing


Tube clamps

Order No.	Description	Suitable for
8 970 480	2 Tube clamps, size 1	Tubing 8 mm ID
8 970 481	2 Tube clamps, size 2	Tubing 10 to 12 mm ID

Silicone, PTFE and flexible braided tubing

Order No.	Description	Suitable for
8 930 120	1 m silicon tubing, 8 mm lD (-50 °C +180 °C) Not to be used with silicone bath fluid	MA, ME, HE, HL, SL, CF
8 930 122	1 m silicon tubing, 12 mm ID (-60 °C +180 °C) Not to be used with silicone bath fluid	MA, ME, HE, HL, SL, CF
8 930 140	1 m PTFE tubing, 8 mm ID (-60 °C +180 °C)	MA, ME, HE, HL, SL, CF
8 930 142	1 m PTFE tubing, 12 mm ID (-60 °C +180 °C)	MA, ME, HE, HL, SL, CF
8 930 331	1.5 m flexible braided tubing G 3/4" (-30 $^\circ$ C +100 $^\circ$ C) with 2 straight fittings with cap nut for cooling water connection	Water-cooled
8 930 332	2 m flexible braided tubing G 3/4" (-30 $^{\circ}$ C +100 $^{\circ}$ C) with 2 straight fittings with cap nut for cooling water connection	Water-cooled
8 930 341	1.5 m flexible braided tubing G 3/4" (-30 °C +100 °C) with 1 straight fitting, 1 elbow fitting 90°, both with cap nut for cooling water connection	Water-cooled
8 930 342	2 m flexible braided tubing G 3/4" (-30 °C \dots +100 °C) with 1 straight fitting, 1 elbow fitting 90°, both with cap nut for cooling water connection	Water-cooled

Metal tubing, flexible, triple insulated, -100 °C ... +350 °C









Metal tubing, flexible, insulated, -50 °C ... +200 °C

Order No.	Description	Suitable for
8 930 220	0.5 m Metal tubing, 2 fittings M16x1 female	HE, HL, SL, CF31, CF41
8 930 221	1.0 m Metal tubing, 2 fittings M16x1 female	HE, HL, SL, CF31, CF41
8 930 222	1.5 m Metal tubing, 2 fittings M16x1 female	HE, HL, SL, CF31, CF41
8 930 223	3.0 m Metal tubing, 2 fittings M16x1 female	HE, HL, SL, CF31, CF41

Accessories for metal tubing connections

Order No.	Description	Suitable for
8 970 443	Adapter M16x1 male to M16x1 male	Metal tubing connection
8 970 444	Adapter for metal tubing M10x1 male to M16x1 male	MA, ME
8 970 750	Icing protection sleeve for pump connections	SL, Ultra-Low Refrigerated Circulators
8 970 751	Pump nozzle insulation set	ME, HL, SL, Ultra-Low Refrigerated Circulators

Prevention of ice build-up at low temperatures

Or	rder No.	Description	Suitable for
8	970 700	Condensation trap with bath cover	FP50, FPW50, FP51
8	970 702	Condensation trap with bath cover	F81, FP89
8	970 705	Insulated fitting nozzle with condensation trap	FP(W)52/55/90/91/95

External Pt100 sensors

Order No.	Description	Suitable for
8 981 003	200 x 6 mm Ø, stainless steel, 1.5 m cable	ME, HE, HL, SL, CF31, CF41
8 981 006	20 x 2 mm Ø, stainless steel, 1.5 m cable	ME, HE, HL, SL, CF31, CF41
8 981 010	300 x 6 mm Ø, stainless steel, 1.5 m cable	ME, HE, HL, SL, CF31, CF41
8 981 017	200 x 6 mm Ø, stainless steel/PTFE coated, 3 m cable	ME, HE, HL, SL, CF31, CF41
8 981 015	300 x 6 mm Ø, stainless steel/PTFE coated, 3 m cable	ME, HE, HL, SL, CF31, CF41
8 981 013	600 x 6 mm Ø, stainless steel/PTFE coated, 3 m cable	ME, HE, HL, SL, CF31, CF41
8 981 016	900 x 6 mm Ø, stainless steel/PTFE coated, 3 m cable	ME, HE, HL, SL, CF31, CF41
8 981 014	1200 x 6 mm Ø, stainless steel/PTFE coated, 3 m cable	ME, HE, HL, SL, CF31, CF41
8 981 020	M+R in-line Pt100 sensor, 2 connections M16x1 male	ME, HE, HL, SL, CF31, CF41
8 981 103	Extension cable 3.5 m for Pt100 sensor	ME, HE, HL, SL, CF31, CF41

Cooling installations

Order No.	Description	Suitable for
8 970 240	Bath cover with special cooling coil	F12, F25
8 970 243	Bath cover with special cooling coil	F32, FP50, FPW50, FP51









27

Refrigerated Circulators Accessories



Booster heaters/Particle filters

Order No.	Description	Suitable for			
8 810 008	HST booster heater 6 kW	FP40-HL			
8 810 011	IST booster heater 6 kW FP51-SL				
8 810 012	HST booster heater 6 kW FP(W)52, FP(W)55, FP(W)90, FPW				
8 810 015	HSP booster pump 30 l/min 3 bar max. FP(W)52, FP(W)55, FP(W)90, FPWS				
8 920 000	Particle filter for cooling water circuit (for water-cooled models)	FW, FPW			



Test tube racks, stainless steel, up to +150 °C

Order No.	Description	Immersion depth mm	Suitable for	Maximum insert capacity for test tube racks	
8 970 320	for 28 tubes, 16/17 mm Ø	80	F12, F25, F26	1	
8 970 321	for 38 tubes, 12/13 mm Ø	65	F12, F25, F26	1	



Immersion-height adjustable platform/Castor platform

Order No.	Description	Suitable for
8 970 502	Immersion-height adjustable platform	F34
8 910 040	Castor platform	FP40, FP50, FPW50

Connectors/Valves/Adapters etc.

Order No.	Description	Suitable for		
8 970 456	Shut-off valve for loop circuit (-10 °C +100 °C), M16x1	HE, HL, SL		
8 970 457	Shut-off valve for loop circuit (-30 $^\circ C$ +200 $^\circ C$), M16x1	HE, HL, SL, CF31, CF41		
8 970 850	Shut-off valve, M16x1 female/male, -60 °C +200 °C	HE, HL, SL, CF31, CF41		
8 980 701	Solenoid valve set for loop circuit (-10 °C +130 °C), M16x1	HL, SL		
8 970 452	Drain tap (-20 °C +150 °C)	CF		
8 970 450	8 970 450 Drain tap (-30 °C + 200 °C) CF			
8 970 470	0 470 Twin distributing adapter with barbed fittings Tubing 8 mm ID			
8 970 472	Twin distributing adapter with barbed fittings	Tubing 10 mm ID		
8 970 471 Twin distributing adapter with barbed fittings Tubing 12 mm ID		Tubing 12 mm ID		
8 970 473	70 473 Twin distributing adapter M16x1 female to 2 x M16x1 male HE, HL, SL			
8 970 445	8 970 445 2 Barbed fittings for tubing 12 mm ID HE, HL, SL, CF			
8 970 447	2 Barbed fittings for tubing 10 mm ID	HE, HL, SL		
8 970 446 2 Barbed fittings for tubing 8 mm ID HE, HL, SL, CF		HE, HL, SL, CF		
8 970 460	2 Barbed fittings for tubing 8 mm ID, M10x1	MA, ME		
8 970 468 2 Barbed fittings for tubing 12 mm ID, M10x1 MA,		MA, ME		











.







Order No.	Description	Suitable for
8 970 490	2 Collar nuts M16x1 female	HE, HL, SL, CF
8 970 492	1 Collar nut M10x1 male	MA, ME
8 970 442	2 Elbow fittings 90°, M16x1 female/male side length 2 x 54 mm	HE, HL, SL, CF
8 970 448	2 Elbow fittings 90°, M16x1 female/male side length 2 x 54 mm / 2 x 120 mm	HE, HL, SL, CF
8 890 004	2 Adapters M16x1 female to NPT ¼" male	HE, HL, SL, CF
8 890 005	2 Adapters M16x1 female to NPT ¼" female	HE, HL, SL, CF
8 890 006	2 Adapters M16x1 female to NPT 3/8" male	HE, HL, SL, CF
8 890 007	2 Adapters M16x1 female to NPT 3/8" female	HE, HL, SL, CF
8 890 008	2 Adapters M16x1 female to NPT 1/2" male	HE, HL, SL, CF
8 890 009	2 Adapters M16x1 female to NPT $\frac{1}{2}$ " female	HE, HL, SL, CF
8 890 010	2 Adapters M16x1 male to NPT 1/4" female	HE, HL, SL, CF
8 891 008	1 Adapter M16x1 male to BSP $\frac{1}{2}$ " female	HE, HL, SL, CF
8 891 009	1 Adapter M16x1 male to BSP 3/4" female	HE, HL, SL, CF
8 890 011	2 Adapters M16x1 female to tube ¼" male	HE, HL, SL, CF
8 890 012	2 Adapters M16x1 female to tube 3/8" male	HE, HL, SL, CF
8 890 013	2 Adapters M16x1 female to tube 1/2" male	HE, HL, SL, CF
8 890 024	2 Adapters M16x1 female to M16x1 female	HE, HL, SL, CF
8 890 034	2 Adapters M30x1.5 female to M16x1 male, stainless steel	HE, HL, SL, CF
8 890 035	2 Adapters M30x1.5 male to M16x1 male, stainless steel	HE, HL, SL, CF

Connection plugs

Order No.	Description	Suitable for		
8 980 131	External Pt100 sensor connector	ME, HE, SE, HL, SL, CF31, CF41		
8 980 133	Standby connector, 3 pin	HE/SE/HL/SL/CF31/CF41 in combination with analog module		
8 980 135	Alarm connector, 5 pin	HE/SE/HL/SL/CF31/CF41 in combination with analog module		
8 980 136	REG+EPROG connector, 6 pin	HE/SE/HL/SL/CF31/CF41 in combination with analog module		
8 980 137	Stakei connector	HL, SL		

Booster Pump & SCB Converter Box

Order No.	Description	Suitable for	
8 810 020	Booster Pump (magnetically coupled), 2.1 bar	HL, SL	
8 980 024	SCB Converter Box	HL, SL	



Refrigerated Circulators Accessories







Fluid-Gas Heat Exchanger

Order No.	Description	Suitable for
8 810 100	Fluid-Gas Heat Exchanger	HE, HL, SL, CF31/41

Software & hardware for instrument control/Interfaces

Order No.	Description	Suitable for				
With one inpu	odule with analog connectors t and two outputs for external data transfer, flow sensor, or temperature y scalable, current/voltage) as well as standby input and alarm output.					
8 900 100	Electronic module with analog connectors	HE, HL, SL, CF31, CF41				
For connection	Refill device For connection to circulators (Stakei connection). At low level, liquid is automatically pumped from the reservoir (5 liters) into the circulator bath.					
8 980 750	ARD Automatic refill device with 5 I reservoir	HL, SL				
Wireless Cor	nmunication & Software					
8 901 102	EasyTEMP Software (free of charge at www.julabo.com)	Instruments with RS232				
8 901 105	EasyTEMP Professional Software, incl. USB Dongle	Instruments with RS232				
8 980 073	RS232 interface cable, 2.5 m	Instruments with RS232				
8 980 074	RS232 interface cable, 5 m	Instruments with RS232				
8 900 110	USB interface adapter cable + RS232 interface cable, 2.5 m	Instruments with RS232				
8 980 031	Ethernet/RS232 interface converter	Instruments with RS232				
8 900 005	PB-5 option: integrated Profibus DP	HighTech circulators, HL, SL				
8 900 020	Profibus DP interface	Instruments with RS232				
8 900 024	RS485 interface	Instruments with RS232				
8 980 032	4-EtherNet/RS232 converter	Instruments with RS232				
8 980 033	8-EtherNet/RS232 converter	Instruments with RS232				
8 980 034	WLAN / RS232 converter	Instruments with RS232				
8 980 035	2 Channel WLAN / RS232 converter	Instruments with RS232				
8 980 036	ATEX Tablet Agile X	Instruments with RS232				

Calibration and testing certificates

Order No.	Description	Suitable for			
8 902 901	1-Point Manufacturer's calibration certificate All circulators				
8 902 903	3-Point Manufacturer's calibration certificate	All circulators			
8 902 905	5-Point Manufacturer's calibration certificate	All circulators			
8 903 025	testing certificate for JULABO refrigeration units up to 1 kW cooling capacity (at $+20$ °C)	All refrigerated circulators			
8 903 035	testing certificate for JULABO refrigeration units from 1 kW cooling capacity (at +20 °C)	All refrigerated circulators			

90



CORIO[™]

CORIO the entry level into the world of temperature control

Julaba

Professional temperature control in the lab does not have to be expensive: the entry level line JULABO CORIO demonstrates this. Whether as Heating Immersion Circulator, Heating Bath Circulator or Refrigerated Circulator – CORIO stands for quality and reliability.

Convince yourself of the, better entry level into the world of temperature control and ask us about CORIO.

Julabo 4 5.0

www.julabo.com

Information on all **CORIO**[™] models in the brochure or:

www. julabo.com

Heating Circulators

Julaba



Innovation is our tradition: The JULABO range of heating circulators features functional solutions for day-to-day work. Whether in research, material testing or in technical systems (production) – the well proven and reliable technology is valued by users in all industries worldwide. With JULABO circulators, you rely on innovative temperature control technology that sets standards.

Julabo

The JULABO range of circulators offers the perfect equipment for every application. Choose your temperature control solution from two series: TopTech Series & HighTech Series.

- Large selection of models for internal and external applications
- Models for working temperatures from +20 °C to +300 °C
- Optionally with bath tanks made of stainless steel
- All models feature user friendly, intuitive operation
- Extra bright, easy to read displays
- Quick and highly precise results thanks to state-of-the-art control technology
- Many professional functions for adjusting control parameters, temperature calibration, temperature profiles etc. (depending on model)
- Powerful circulating pumps, electronically adjustable in steps
- High heating capacities for rapid heat-up
- Intelligent warning and safety functions
- Unique early warning system for low liquid level
- Digital and analog interfaces for flexible communication
- Comprehensive range of accessories faciliates your day-to-day work

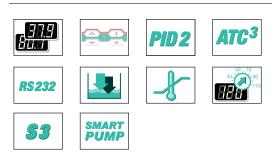
TopTech | HighTech Circulators at a Glance

TopTech



MA Models +20 °C ... +200 °C

Middle class for a broad range of applications



Connections for


- ② RS232
- ③ Solenoid valve④ Demonstration
- ④ Pump and cooling coil





ME Models +20 °C ... +200 °C

Upper middle class with external Pt100 sensor connection



Connections for

- ① External Pt100 sensor
- RS232 Solenoid
- ③ Solenoid valve④ Pump and cooling coil



Please refer to the beginning of the brochure for a description of the icons shown above.

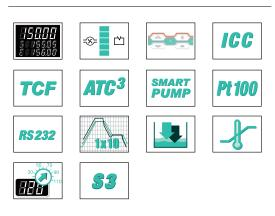


HighTech



HE/SE Models +20 °C ... +300 °C

Powerful sophisticated models for demanding applications



Connections for


- ① External Pt100 sensor
- ② RS232/RS485
- ③ Solenoid valve
- ④ Electronic module (Optional)
- Stakei connections (HL/SL)
- Pump and cooling coil





HL/SL Models +20 °C ... +300 °C

Top class for demanding applications in any environment




Electronic module with analog connections Order No. 8 900 100

Optional for the HighTech Series

- larm output
- B Standby input
- O Analog interface with one input and two outputs for external programming, flow sensor, pressure sensor or temperature recorder, freely scalable (current/voltage)





Heating Immersion Circulators

with attachment clamp for any bath tank up to 50 liters filling volume

Heating immersion circulators have always been a staple at JULABO. The bath attachment clamp is included in delivery and facilitates mounting of the circulator on any bath tank up to 50 liters.

Heating Immersion Circulators

- Working temperature range up to +200 °C
- Bath attachment clamp for wall thickness up to 26 mm
- Immersion depth 16.5 cm, reducible to 14.5 cm
- All immersed parts made of stainless steel or high grade plastic
- Pump set for external control application and add-on cooling coil for applications below ambient temperature available as accessories

Note: Model ME with connection for external Pt100 sensor and integrated programmer


Bath attachment clamp for any bath tank (included)



Pump set for external temperature applications (accessory)



Pump capacity Bath fluid: water



Order No.	Model	Working temperature range °C ¹⁾	Temp. stability °C	Heating capacity kW	Pump ca Flow rate I/min	pacity e / Pressure bar	Cooling coil	Usable immersion depth cm	Dimensions W \times L \times H cm
9 153 000	MA	+20 +200	±0.01	2	11-16	0.23-0.45	Optional	8-14.5	13 x 15 x 33
9 162 000	ME	+20 +200	±0.01	2	11-16	0.23-0.45	Optional	8-14.5	13 x 15 x 33

¹⁾ For applications near or below ambient temperature: use a cooling coil or JULABO immersion cooler.

36





Applications

Very flexible (with bath attachment clamp or telescopic bridge), for a variety of bath tanks, suitable for a wide range of applications e.g., temperature applications for samples, analytics, material testing etc.

Bridge Mounted Circulator

with extendable bridge for bath tanks up to 100 liters filling volume

The bridge mounted circulator features an adjustable stainless steel telescopic bridge for any bath tank up to 100 liters. The instrument can be used for internal and external temperature control applications and has a connection for an external Pt100 temperature sensor as well as a cooling coil for applications below or near ambient temperature.


Bridge Mounted Circulator

- Working temperature range up to +300 °C
- Expandable stainless steel bridge for bath tanks from 31 to 66 cm width
- Immersion depth 12 to 19 cm
- 3 kW of heating capacity for applications with large bath tanks
- Powerful pressure/suction pump for turbulent circulation and for the connection of external temperature applications
- External Pt100 sensor connection
- Integrated cooling coil


Order No.	Model	Working temperature range °C	Temp. stability °C	Heating capacity kW	Pump ca Flow rate I/min		e / Suction bar	Cooling coil	Usable immersion depth cm	Dimensions $W \times L \times H$ cm
9 252 218	SE-Z	+20 +300	±0.01	3	22-26	0.4-0.7	0.2-0.4	Integrated	12-19	32 x 17 x 40

Included in delivery: 2 barbed fittings each for tubing 8 mm and 12 mm ID (pump connections with M16x1 male)

Pump capacity Bath fluid: water



Heating Circulators



Heating Circulators

for external and internal temperature applications up to +200 °C with stainless steel bath tanks and pump connections

Heating circulators are used primarily for external temperature control of closed systems. Temperature control applications in the internal circulator bath are also possible.

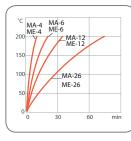
TopTech heating circulators

- For external temperature control applications
- Simultaneously, internal temperature control applications possible
- Pressure pump electronically adjustable in steps
- Early warning system for low liquid level and high/low temperature
- RS232 interface
- Integrated cooling coil

Models with ME circulator also feature


- External Pt100 sensor connection
- Integrated programmer (1 x 10 steps) with real-time clock

Heat-up time Bath fluid: thermal



Pump capacity Bath fluid: water





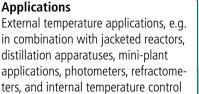
Order No.	Model	Working temperature range °C ¹⁾	Temperature stability °C	Heating capacity kW	Pump cap Flow rate I/min	pacity e / Pressure bar	Cooling coil	Bath opening/ Bath depth W × L / D cm	Filling volume liters	Dimensions W×L×H cm
9 153 504	MA-4	+20 +200	±0.01	2	11-16	0.23-0.45	Integrated	13 x 15/15	4.5	21 x 42 x 38
9 153 506	MA-6	+20 +200	±0.01	2	11-16	0.23-0.45	Integrated	13 x 15/20	6	21 x 43 x 42
9 153 512	MA-12	+20 +200	±0.01	2	11-16	0.23-0.45	Integrated	22 x 15/20	12	30 x 43 x 45
9 153 526	MA-26	+20 +200	±0.01	2	11-16	0.23-0.45	Integrated	22 x 30/20	26	36 x 61 x 45
9 162 504	ME-4	+20 +200	±0.01	2	11-16	0.23-0.45	Integrated	13 x 15/15	4.5	21 x 42 x 38
9 162 506	ME-6	+20 +200	±0.01	2	11-16	0.23-0.45	Integrated	13 x 15/20	6	21 x 43 x 42
9 162 512	ME-12	+20 +200	±0.01	2	11-16	0.23-0.45	Integrated	22 x 15/20	12	30 x 43 x 45
9 162 526	ME-26	+20 +200	±0.01	2	11-16	0.23-0.45	Integrated	22 x 30/20	26	36 x 61 x 45

¹⁾ For applications near or below ambient temperature: counter-cooling with tap water via integrated cooling coil. Included in delivery: 2 barbed fittings each for tubing 8 and 10 mm ID (pump connections with M10x1 female)



Applications

applications to small objects



O

Heating Circulators

| SL-6

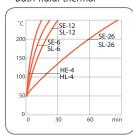
for external and internal temperature applications up to +300 °C with stainless steel bath tanks and pump connections

HighTech circulators provide superior technology for the most demanding applications. The instruments feature a powerful, electronically adjustable pressure and suction pump.


HighTech heating circulators

- External temperature control in closed and open systems
- ICC temperature control for high precision
- VFD Comfort display with simultaneous display of 3 temperature values
- Integrated programmer with real-time clock
- Powerful pressure and suction pump, electronically adjustable in steps
- Automatic adjustment of pump capacity to fluid viscosity
- Integrated cooling coil

Heat-up time Bath fluid: thermal



Pump capacity Bath fluid: water



Order No.	Model	Working temperature range °C ¹⁾	Temperature stability °C	Heating capacity kW	Pump cap Flow rate I/min	oacity / Pressure / bar	/ Suction bar	Bath opening/ Bath depth W×L/D cm	Filling volume liters	Dimensions $W \times L \times H$ cm
9 212 504	HE-4	+20 +250	±0.01	2	22-26	0.4-0.7	0.2-0.4	13 x 15/15	4.5	21 x 42 x 40
9 252 506	SE-6	+20 +300	±0.01	3	22-26	0.4-0.7	0.2-0.4	13 x 15/20	6	21 x 43 x 44
9 252 512	SE-12	+20 +300	±0.01	3	22-26	0.4-0.7	0.2-0.4	22 x 15/20	12	30 x 43 x 47
9 252 526	SE-26	+20 +300	±0.01	3	22-26	0.4-0.7	0.2-0.4	22 x 30/20	26	36 x 61 x 47
9 312 504	HL-4	+20 +250	±0.01	2	22-26	0.4-0.7	0.2-0.4	13 x 15/15	4.5	21 x 42 x 40
9 352 506	SL-6	+20 +300	±0.01	3	22-26	0.4-0.7	0.2-0.4	13 x 15/20	6	21 x 43 x 44
9 352 512	SL-12	+20 +300	±0.01	3	22-26	0.4-0.7	0.2-0.4	22 x 15/20	12	30 x 43 x 47
9 352 526	SL-26	+20 +300	±0.01	3	22-26	0.4-0.7	0.2-0.4	22 x 30/20	26	36 x 61 x 47

| HE-4

¹⁾ For applications near or below ambient temperature: counter-cooling with tap water via integrated cooling coil. Included in delivery: 2 barbed fittings each for tubing 8 and 12 mm ID (pump connections with M16x1 male)

User Benefits and Helpful Tips









Always Easy to Read: Brightest Temperature Displays

JULABO circulators offer large, easy-to-read temperature displays. The displayed values can be viewed easily from a long distance, at an angle and in very bright surroundings. This makes it easy to monitor the display during your daily tasks.

LED Display

for 1 actual value and up to 3 setpoints, warning functions, high temperature cut-off, pump stages (display resolution $0.01/0.1 \,^{\circ}$ C)

VFD Comfort Display

for simultaneous display of 3 values, warning functions, high temperature cut-off, pump stages (display resolution $0.01 \,^{\circ}$ C)

LCD Dialog Display

allows for interactive operation with plain text display

Highly Precise Temperature Control Technology Professional and Simple Operation

PID1, PID2 and PID3 temperature controls offer fixed control parameters (Xp, Tn, Tv). The PID2 and PID3 settings can be manually changed to reach an improved temperature stability, especially for external temperature control.

ICC temperature control (Intelligent Cascade Control) provides highly precise temperature control results even for the most demanding applications. With ICC, the PID control parameters are self-op-timizing and automatically adjust to the respective application.

The TCF function permits full control of the control dynamics. In addition to accessing the standard control parameters, this function also allows for setting band limit, limit setting, co-speed factor, etc.



Intuitive and Integrated Operation

All JULABO products feature a consistent interface design ensuring easy and intuitive instrument operation. As another advantage, keypads are generally splash-proof and easy to clean. Menus allow users to set additional parameters for process optimization such as control parameters, auto-start mode, interface configuration, etc.



Early Warning System for Low Liquid Level

The JULABO early warning system for low liquid level recognizes fluid losses in the circulator bath and gives an acoustic intermittent tone and an optical signal. Users have the opportunity to refill the bath tank before the built-in low liquid level protection triggers the undesired automatic safety cut-off.





BLAC

RO)

Early Warning System for High/Low Temperature Limits

If the set temperature limits are exceeded or undercut - e.g., caused by an exothermic reaction - the early warning system will trigger audible and optical warnings. High/Low temperature protection with cut-off function: If required, the warning function can be switched to a cut-off function.

Integrated Additional Features and Protection Functions

JULABO circulators and temperature control systems also feature:

- Standby display with automatic self-test
- Monitoring of sensors and sensor temperature differentials
- BlackBox function with error memory for remote diagnosis
- Overload protection for pump motor and refrigeration unit


Wireless Instrument Management

JULABO WirelessTEMP products enable wireless monitoring and operation of JULABO temperature control instruments via PC or remote control directly from your workstation. For more information regarding products, refer to chapter Wireless Communication & Software.



Intelligent Pump Systems

The highly efficient circulating pumps provide high pressure and flow rates. The *SmartPump* electronics has many benefits: The electronically adjustable pump capacity (4 stages) via keypad on one hand. On the other hand, an automatic, electronic adjustment of the pump capacity in response to changes in bath fluid viscosity values for reliable and safe operation even when using high viscosity bath fluids.



Integrated Programmer

Many applications require the execution of time and temperature dependent processes. The ME Series and all HighTech circulators feature an integrated programmer. Temperature profiles can be easily programmed, saved, and executed. Continuous loops can be started as needed. In addition, pre-set increases (gradients) can be defined. The real-time clock allows application start-up at a specified time, e.g. heat-up of application prior to the start of the work day.

ME, HE, SE Series: HL, SL Series: 1 temperature profile with up to 10 steps 6 temperature profiles with up to 60 steps

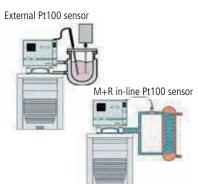


ATC - Temperature Calibration

The ATC function is designed to compensate for temperature differences, due to physics, which may occur between the circulator and a defined measuring point. When using a reference thermometer, the actual temperature can be determined at any measuring point (circulator bath or external application). The ATC function calibrates the circulator control to the reference value. The internal temperature sensor as well as the external sensor (if an external sensor connection exists) can be calibrated.

TopTech, HighTech Series: 3-point calibration

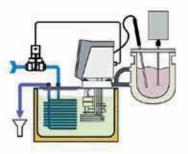
Heating Circulators



External Temperature Control and Measurement

The ME Series and all HighTech circulators include a connection for an external Pt100 temperature sensor. Various external sensors made of stainless steel or PTFE coated stainless steel are available in lengths between 20 and 1200 mm in the JULABO range of accessories. For highly precise temperature control, an M+R in-line Pt100 sensor can be additionally installed directly into the loop circuit. The externally measured actual value is shown on the circulator's display.

8 981 003 to 017External Pt100 sensors8 981 020M+R in-line Pt100 sensor with external Pt100 sensor



Exothermic Reactions under Control

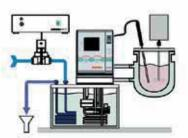
A special cooling coil is available in order to compensate for exothermic reactions. In case of a sudden peak in temperature, cooling water is automatically fed into the cooling coil via a solenoid valve (figure). This instantly and simply compensates for exothermic reactions.

HL and SL circulators feature an integrated automatic solenoid valve controller and require the following accessories:

8 981 003 to 017	External Pt100 sensors
8 970 240, 242	Bath cover with special cooling coil
8 980 703	Solenoid valve for cooling water

ME, HE, and SE circulators can also be equipped with an automatic cooling water supply. However, these instruments require an additional external controller:

9 790 000	MVS solenoid valve controller
8 981 003 to 017	External Pt100 sensors
8 970 240, 242	Bath cover with special cooling coil
8 980 700	Solenoid valve for cooling water



Economic Cooling Water Consumption

Heating circulators provide a built-in cooling coil to perform counter-cooling with tap water facilitating applications near ambient temperature. We recommend using a solenoid valve controller for metered cooling water supply to reduce cooling water consumption to a minimum.

HL and SL circulators feature an integrated automatic solenoid valve controller and require the following accessory:

8 980 703 Solenoid valve for cooling water

MA, ME, HE, and SE circulators can also be equipped with a controlled cooling water supply. However, these instruments require an additional external controller:

9 790 000	MVS solenoid valve controller
8 980 700	Solenoid valve for cooling water







Flow-through and Immersion Coolers

For applications below ambient temperatures, JULABO flow-through and immersion coolers can be used for counter-cooling of heating circulators.

Advantages:

- Environmentally friendly
- Reduced tap water consumption
- Reduced energy consumption

Immersion coolers are also recommended for rapidly cooling fluids to low temperatures e.g. in a Dewar vessel or as a dry ice substitute.

Immersion coolers can be used apart from circulators for controlled cooling of liquid in any vessel. This requires immersion coolers with a temperature sensor and permits the setting of a setpoint via keypad: FT402, FT902, and FT903.

THE SMART CONTROLLERS

JULABO heating circulators are available in two performance categories for a variety of laboratory applications.



The TopTech Series

Middle class for a broad range of applications.

Heating circulators of the TopTech Series are designed for demanding applications. They feature increased functionality and additional warning and safety functions. Models with ME circulators allow for a wide range of applications. The units have a connection for an external Pt100 sensor for direct measuring and control in an external application. The VFD Comfort display with outstanding functionality shows all temperature values on one display.



HighTech Series

Powerful sophisticated models for demanding applications.

The HighTech Series offers heating circulators which feature powerful, electronically adjustable pressure and suction pumps. Only the HighTech Series features an electronic module (accessory) to add further interfaces. The top-of-the-line HL and SL circulators provide maximum functionality. For example, they are equipped with an integrated programmer to monitor up to 6 programs with 60 working steps each.

Unique to the SL and SE models is the increased heating capacity with 3 kW for rapid heat-up. The top-of-the-range in temperature control impresses with smart functional diversity which leaves nothing to be desired.

Individual Solutions for Your Application

JULABO provides solutions for individual requirements. JULABO customers have the followingoptions for heating circulators:



Special baths made of stainless steel or Makrolon®

JULABO designs and manufactures baths exactly to your specification. You define the geometry and required fittings for the integration into your application. We would be glad to advise you.



Special inserts

We design and manufacture inserts and racks for sample incubation in the bath. Please contact us for a consultation regarding the insert design and material of construction.



Special bath covers

We design and manufacture bath covers according to your specific information on the geometry of the samples and baths. We will gladly advise you on the design of the bath covers.



Special temperature sensors

We supply external Pt100 sensors according to your specifications. Customer specified sensor length, sensor diameter and connection cable length solutions are available. Ask us about the accuracy class.



More power

Are the pump and heating capacities of our standard products insufficient? Specify the bath fluid flow requirements of your application and we supply the matching booster pump. Specifying the heating rate needed for your application will allow us to calculate the required heating capacity to manufacture an appropriate booster heater.





Special heat exchangers

We design the liquid heat exchanger according to your performance requirements. Simply specify the transmission capacity, the temperature range of the application and the mechanical interfaces to your application. We calculate the required heat exchanger surface and supply your custom-made heat exchanger.



Individual connections and adapters

If you need special adapters to connect our instruments to your application, specify the mechanical interface and we will manufacture the matching adapters.



Special tubing

Do you have special tubing requirements? Specify your bath fluid, the length, inside diameter and the mechanical interfaces of the tubing. We will choose the compatible material and insulation and supply the required tubing.



Special bridges

You have a special bath and need the matching bridge to position your JULABO circulator. We will advise you on the material and will manufacture a precisely dimensioned bridge.

Heating Circulators Accessories

JULABO Thermal Bath Fluids

JULABO Thermal bath fluids have been carefully chosen after long-term testing. They are ideally suited for all of your temperature control applications guaranteeing safe and reliable operation.

Choosing the proper bath fluid is critical for high performance temperature control. The viscosity, oxidation behavior and thermal conductivity of our Thermal bath fluids are designed specially for use with JULABO temperature control instruments.

Advantages

- Wide temperature ranges
- Low viscosity
- High stability
- Good heat conductivity
- Minimum odor
- Low corrosion tendency
- Low toxicity
- Long shelf life

Working temperature range

```
Heating phase
```

Extended temperature range Thermal H10



Makes routine laboratory work easier

JULABO Thermal bath fluids are delivered in containers with a handy drain tap.

Working temperature ranges

Pour point °C

Color

Boiling point °C

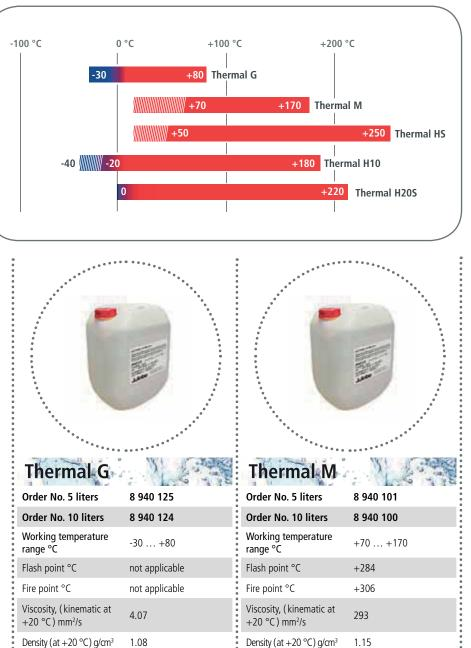
Ignition temperature °C

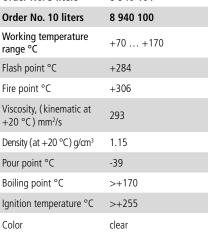
-70

+108

+430

light yellow







JULABO Thermal bath fluids based on silicon ...

... are chemically inert substances which do not affect metals like iron, copper, zinc, aluminum, chrome or nickel. Compared to other fluids, JULABO Thermal fluids have an extraordinarily high dielectric strength. When properly stored, the fluids will last for 12 months and longer as they are not susceptible to climatic influences.

JULABO Thermal bath fluids based on water-glycol ...

... (monoethyleneglycol with anti-corrosion additives) have excellent thermal characteristics and a low viscosity. In addition they provide anti-freeze protection, i.e. they can be applied at temperatures below the freezing point of water.

More information on JULABO Thermal bath fluids ...

... in our brochure 'The Thermal Bath Fluids' at www.julabo.com.



Thermal HS		Thermal H1		Thermal H2	
Order No. 5 liters	8 940 103	Order No. 5 liters	8 940 115	Order No. 5 liters	8 940 109
Order No. 10 liters	8 940 102	Order No. 10 liters	8 940 114	Order No. 10 liters	8 940 108
Working temperature range °C	+20 +250	Working temperature range °C	(-40) -20 +180	Working temperature range °C	0 +220
Flash point °C	+270	Flash point °C	>+170	Flash point °C	+230
Fire point °C	+360	Fire point °C	+220	Fire point °C	+264
Viscosity, (kinematic at +20 °C) mm²/s	55	Viscosity, (kinematic at +20 °C) mm²/s	10.8	Viscosity, (kinematic at +20 °C) mm²/s	22.3
Density (at +20 °C) g/cm ³	0.96	Density (at +20 °C) g/cm ³	0.94	Density (at +20 °C) g/cm ³	0.95
Pour point °C	<-60	Pour point °C	<-60	Pour point °C	-70
Boiling point °C	>300	Boiling point °C	+288	Boiling point °C	+424
Ignition temperature °C	>+400	Ignition temperature °C	+370	Ignition temperature °C	+385
Color	light brown	Color	clear	Color	light brown

Extended temperature range: Thermal H10 can be used within the temperature range from -40 °C to +180 °C with circulators of the TopTech and HighTech Series.

Heating Circulators Accessories



Aqua Stabil Water protective media to prevent formation of algae and bacteria Descaling Agent

Order No.	Description	Suitable for
8 940 006	Aqua Stabil, 6 bottles, 100 ml each	All immersion, bath and heating circulators
8 940 012	Aqua Stabil, 12 bottles, 100 ml each	All immersion, bath and heating circulators
9 940 200	Descaling Agent, 1 liter	All immersion, bath and heating circulators



Accessories for heating immersion circulators

Order No.	Description	Suitable for
8 970 022	Stand attachment with rod 200 x 12 mm for laboratory stands	MA, ME
8 970 421	Bath attachment clamp for wall thickness up to 60 mm	MA, ME
8 970 140	Pump set for external temperature applications	MA, ME
8 970 105	Installation cooling coil for counter-cooling with cooling water	MA, ME





Order No.	Description	Suitable for
8 981 003	200 x 6 mm Ø, stainless steel, 1.5 m cable	ME, HE, HL, SE, SL
8 981 006	20 x 2 mm Ø, stainless steel, 1.5 m cable	ME, HE, HL, SE, SL
8 981 010	300 x 6 mm Ø, stainless steel, 1.5 m cable	ME, HE, HL, SE, SL
8 981 017	200 x 6 mm Ø, stainless steel/PTFE coated, 3 m cable	ME, HE, HL, SE, SL
8 981 015	300 x 6 mm Ø, stainless steel/PTFE coated, 3 m cable	ME, HE, HL, SE, SL
8 981 013	600 x 6 mm Ø, stainless steel/PTFE coated, 3 m cable	ME, HE, HL, SE, SL
8 981 016	900 x 6 mm Ø, stainless steel/PTFE coated, 3 m cable	ME, HE, HL, SE, SL
8 981 014	1200 x 6 mm Ø, stainless steel/PTFE coated, 3 m cable	ME, HE, HL, SE, SL
8 981 020	M+R in-line Pt100 sensor, 2 connections M16x1 male	ME, HE, HL, SE, SL
8 981 103	Extension cable 3.5 m for Pt100 sensor	ME, HE, HL, SE, SL



Hollow balls

Order No.	Description	Suitable for
8 970 010	Hollow balls, Polypropylene [®] , 20 mm Ø (1000 pcs)	All bath tanks





.

Tubing/Tubing insulation/Tubing accessories

Order No.	Description	Suitable for					
CR [®] and Vi	ton® Tubing/Tubing insulation/Tubing clamps						
8 930 008	1 m CR $^{\odot}$ tubing, 8 mm ID (-30 °C +120 °C)	MA, ME, HE, HL, SE, SL					
8 930 010	1 m CR $^{\odot}$ tubing, 10 mm ID (-30 °C +120 °C)	MA, ME					
8 930 012	1 m CR $^{\odot}$ tubing, 12 mm ID (-30 °C +120 °C)	HE, HL, SE, SL					
8 930 108	1 m Viton [®] tubing, 8 mm ID (-35 °C +200 °C)	MA, ME, HE, HL, SE, SL					
8 930 110	1 m Viton [®] tubing, 10 mm ID (-35 °C +200 °C)	MA, ME					
8 930 112	1 m Viton [®] tubing, 12 mm ID (-35 °C +200 °C)	HE, HL, SE, SL					
8 930 410	1 m insulation for tubing 8 mm or 10 mm ID	CR [®] and Viton [®] tubing, temperature range -50 °C +100 °C					
8 930 412	1 m insulation for tubing 12 mm ID	CR [®] and Viton [®] tubing, temperature range -50 °C +100 °C					
8 970 480	2 Tube clamps, size 1	Tubing 8 mm ID					
8 970 481	2 Tube clamps, size 2	Tubing 10 to 12 mm ID					
Silicon and	PTFE tubing						
8 930 120	1 m silicon tubing, 8 mm ID (-50+180 °C) Not to be used with silicon bath fluid	MA, ME, HE, HL, SL					
8 930 122	1 m silicon tubing, 12 mm ID (-60+180 °C) Not to be used with silicon bath fluid	MA, ME, HE, HL, SL					
8 930 140	1 m PTFE tubing, 8 mm ID (-60+180 °C)	MA, ME, HE, HL, SL					
8 930 142	1 m PTFE tubing, 12 mm ID (-60+180 °C)	MA, ME, HE, HL, SL					
Metal tubir	ng, flexible, triple insulated, -100 °C +350 °C						
8 930 209	0.5 m Metal tubing, 2 fittings M16x1 female	HE, HL, SE, SL					
8 930 210	1 m Metal tubing, 2 fittings M16x1 female	HE, HL, SE, SL					
8 930 211	1.5 m Metal tubing, 2 fittings M16x1 female	HE, HL, SE, SL					
8 930 214	3 m Metal tubing, 2 fittings M16x1 female	HE, HL, SE, SL					
Metal tub	ing, flexible, insulated, -50 °C +200 °C						
8 930 220	0.5 m Metal tubing, 2 fittings M16x1 female	HE, HL, SE, SL					
8 930 221	1 m Metal tubing, 2 fittings M16x1 female	HE, HL, SE, SL					
8 930 222	1.5 m Metal tubing, 2 fittings M16x1 female	HE, HL, SE, SL					
8 930 223	3 m Metal tubing, 2 fittings M16x1 female	HE, HL, SE, SL					



Accessories for metal tubing connections

8 970 443	Adapter M16x1 male to M16x1 male	Metal tubing connection
8 970 444	Adapter for metal tubing M10x1 male to M16x1 male	MA, ME

Heating Circulators Accessories



Cooling installations/Booster heater

Order No.	Description	Suitable for				
9 790 000	MVS solenoid valve controller for cooling water	MA, ME, HE, SE				
8 980 700	Solenoid valve for cooling water, for tubing 8 mm ID	MA, ME, HE, SE				
8 980 703	Solenoid valve for cooling water, for tubing 8 mm ID	HL, SL				
8 970 240	Bath cover with special cooling coil	MA-4, MA-6, ME-4, ME-6, HE-4, HL-4, SE-6, SL-6				
8 970 242	Bath cover with special cooling coil	ME-12, SE-12, SL-12				
8 810 007	HST booster heater 6 kW	SL-12				

Connectors/Valves/Adapters etc.

Order No.	Description	Suitable for
8 970 410	D+S level- adapter to maintain constant fluid level (for external open bath)	HE, HL, SE, SL
8 970 456	Shut-off valve for loop circuit (-10 °C +100 °C), M16x1	HE, HL, SE, SL
8 970 457	Shut-off valve for loop circuit (-30 $^{\circ}\text{C}$ +200 $^{\circ}\text{C}$), M16x1	HE, HL, SE, SL
8 980 701	Solenoid valve set for loop circuit (-10 °C +130 °C), M16x1	HL, SL
8 970 452	Drain tap (-20 °C +150 °C)	Bath tanks 4, 6, 12, 26, 39
8 970 450	Drain tap (-30 °C +200 °C)	Bath tanks 4, 6, 12, 26, 39
8 970 470	Twin distributing adapter with barbed fittings	Tubing 8 mm ID
8 970 472	Twin distributing adapter with barbed fittings	Tubing 10 mm ID
8 970 471	Twin distributing adapter with barbed fittings	Tubing 12 mm ID
8 970 473	Twin distributing adapter M16x1 female to 2 x M16x1 male	HE, HL, SE, SL
8 970 445	2 Barbed fittings for tubing 12 mm ID	HE, HL, SE, SL
8 970 447	2 Barbed fittings for tubing 10 mm ID	HE, HL, SE, SL
8 970 446	2 Barbed fittings for tubing 8 mm ID	HE, HL, SE, SL
8 970 460	2 Barbed fittings for tubing 8 mm ID, M10x1	MA, ME
8 970 468	2 Barbed fittings for tubing 12 mm ID, M10x1	MA, ME
8 970 490	2 Collar nuts M16x1 female	HE, HL, SE, SL
8 970 492	1 Collar nut M10x1 male	MA, ME
8 970 442	2 Elbow fittings 90°, M16x1 female/male side length 2 x 54 mm	HE, HL, SE, SL
8 970 448	2 Elbow fittings 90°, M16x1 female/male side length 2 x 54 mm/2 x 120 mm	HE, HL, SL, CF
8 890 004	2 Adapters M16x1 female to NPT ¼" male	HE, HL, SE, SL
8 890 005	2 Adapters M16x1 female to NPT ¼" female	HE, HL, SE, SL
8 890 006	2 Adapters M16x1 female to NPT 3/8" male	HE, HL, SE, SL
8 890 007	2 Adapters M16x1 female to NPT 3/8" female	HE, HL, SE, SL
8 890 008	2 Adapters M16x1 female to NPT ½" male	HE, HL, SE, SL
8 890 009	2 Adapters M16x1 female to NPT ½" female	HE, HL, SE, SL
8 890 010	2 Adapters M16x1 male to NPT ¼" female	HE, HL, SE, SL
8 891 008	1 Adapter M16x1 male to BSP ½" female	HE, HL, SE, SL
8 891 009	1 Adapter M16x1 male to BSP 3/4" female	HE, HL, SE, SL
8 890 011	2 Adapters M16x1 female to tube ¼" male	HE, HL, SE, SL
8 890 012	2 Adapters M16x1 female to tube 3/8" male	HE, HL, SE, SL
8 890 013	2 Adapters M16x1 female to tube 1/2" male	HE, HL, SE, SL











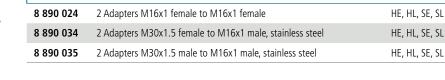




.

Suitable for





Calibration and testing certificates

Description

Order No.

Order No.	Description	Suitable for
8 902 901	1-Point Manufacturer's calibration certificate	All circulators
8 902 903	3-Point Manufacturer's calibration certificate	All circulators
8 902 905	5-Point Manufacturer's calibration certificate	All circulators
8 903 015	Manufacturer's Certificate for JULABO unit without built-in cooling	Heating Circulators

Software & hardware for instrument control/Interfaces

Order No.	Description	Suitable for
With one input	odule with analog connectors t and two outputs for external programming, flow sensor, or temperature y scalable, current/voltage) as well as standby input and alarm output.	
8 900 100	Electronic module with analog connectors	HE, HL, SL, CF31, CF41
	to circulators (Stakei connection). At low level, liquid is automatically the reservoir (5 liters) into the circulator bath.	
8 980 750	ARD Automatic refill device with 5 l reservoir	HL, SL
W. L. C.		
	nmunication & Software	
8 901 102	EasyTEMP Software (free of charge at www.julabo.com)	Instruments with RS232
8 901 105	EasyTEMP Professional Software, incl. USB Dongle	Instruments with RS232
8 980 073	RS232 interface cable, 2.5 m	Instruments with RS232
8 980 074	RS232 interface cable, 5 m	Instruments with RS232
8 900 110	USB interface adapter cable + RS232 interface cable, 2.5 m	Instruments with RS232
8 980 031	Ethernet/RS232 interface converter	Instruments with RS232
8 900 005	PB-5 option: integrated Profibus DP	HighTech circulators, HL, SL
8 900 020	Profibus DP interface	Instruments with RS232
8 900 024	RS485 interface	Instruments with RS232
8 980 032	4-EtherNet/RS232 converter	Instruments with RS232
8 980 033	8-EtherNet/RS232 converter	Instruments with RS232
8 980 034	WLAN/RS232 converter	Instruments with RS232
8 980 035	2 Channel WLAN / RS232 converter	Instruments with RS232
8 980 036	ATEX Tablet Agile X	Instruments with RS232







Heating Circulators Accessories



Connection plugs

Order No.	Description	Suitable for
8 980 131	External Pt100 connector	ME, HE, SE, HL, SL, CF31, CF41
8 980 133	Standby connector, 3 pin	HE/SE/HL/SL/CF31/CF41 in combination with analog module
8 980 135	Alarm connector, 5 pin	HE/SE/HL/SL/CF31/CF41 in combination with analog module
8 980 136	REG+EPROG connector, 6 pin	HE/SE/HL/SL/CF31/CF41 in combination with analog module
8 980 137	Stakei connector	HL, SL



Booster Pump & SCB Converter Box

Order No.	Description	Suitable for
8 810 020	Booster Pump (magnetically coupled), 2.1 bar	HL, SL
8 980 024	SCB Converter Box	HL, SL

Case Studies

JULABO equipment has to passes through a unique quality process. To proof the outstanding performance, our products are being tested in real-life environment within everyday test scenarios.

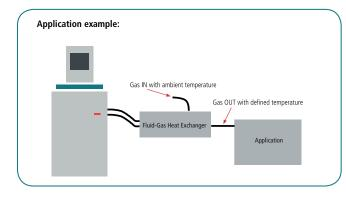
Within our case studies you can find a lot of information about test setups and visualized results. Take our experience to optimize your setups and learn how to achieve the best test results with your JULABO equipment.

Case studies at http://case-studies.julabo.com



Fluid-Gas Heat Exchanger Specifications

The stainless steel design of the Fluid-Gas Heat Exchanger provides excellent resistivity against chemical impacts. The specially developed insulation and the extraordinary design of the Fluid-Gas Heat Exchanger provide high efficiency at extremely small overall dimensions.





Application	Fluid-based gas temperature control					
JULABO Order No.	8 810 100					
Working temperature range	- 95 +210 °C					
Working temperature range gas OUT	- 90 +200 °C					
Working temperature range gas IN	- 40 +60 °C					
Suitable fluids	JULABO Thermal, water, ethanol, water-glycol, silicon oil					
Maximum viscosity	30 cSt					
Housing material	Stainless steel (1.4404/AISI 316L)					
Gas properties	nonflammable, non condensing, non corrosive					
Gas flow rate	0 100 l/min					
Pressure stability	6 bar					
Gas connections	Input: 1/4" NPT quick connector Output: 1/4" NPT female					
Fluid connectors	M16 x 1 male					
Dimensions (W x L x H) cm	25.5 x 7 x 7.2					
Attachment	Flange with holes dia. $=$ 6mm					
Weight	1,3 kg					
Suitable for	HE, HL, SL, CF31/41					

The Solution

The JULABO Fluid-Gas Heat Exchanger merges the advantages of fluid based temperature control and your gas process requirements. Wide temperature ranges, high temperature stability, high stability against environmental effects.



Technical Specifications

Refrigerated/Heating Circulators | Cryo-Compact Circulators

Model	Order No.	Order No.	Working temp. range	Setting/ display resolution	Temperature control	Temp. stability	Heat. cap.	Cooling of refrigeration unit		bath tem	pacity (kW perature (° O Thermal	C)
		°C	°C		°C	kW		+20	0	-20	-40	
F12-MA	9 153 612	-20 +200	0.01/0.1	PID2	±0.02	2	Air	0.16	0.1	0.02	-	
F25-MA	9 153 625	-28 +200	0.01/0.1	PID2	±0.02	2	Air	0.26	0.2	0.06	-	
FN25-MA	9 153 625N	-28 +200	0.01/0.1	PID2	±0.02	2	Air	0.26	0.2	0.06	-	
F32-MA	9 153 632	-35 +200	0.01/0.1	PID2	±0.02	2	Air	0.45	0.39	0.15	-	
FN32-MA	9 153 632N	-35 +200	0.01/0.1	PID2	±0.02	2	Air	0.45	0.39	0.15	-	
F33-MA	9 153 633	-30 +200	0.01/0.1	PID2	±0.02	2	Air	0.5	0.32	0.12	-	
F34-MA	9 153 634	-30 +150	0.01/0.1	PID2	±0.02	2	Air	0.45	0.32	0.14	-	
FP35-MA	9 153 618	-35 +150	0.01/0.1	PID2	±0.02	2	Air	0.45	0.39	0.15	-	
FP40-MA	9 153 640	-40 +200	0.01/0.1	PID2	±0.02	2	Air	0.68	0.5	0.32	0.04	
FP50-MA	9 153 650	-50 +200	0.01/0.1	PID2	±0.02	2	Air	0.9	0.8	0.5	0.16	
FPW50-MA	9 153 651	-50 +200	0.01/0.1	PID2	±0.02	2	Water	0.9	0.8	0.5	0.16	
F25-ME	9 162 625	-28 +200	0.01	PID3	±0.01	2	Air	0.26	0.2	0.06	-	
FN25-ME	9 162 625N	-28 +200	0.01	PID2	±0.01	2	Air	0.26	0.2	0.06	-	
F26-ME	9 162 626	-28 +200	0.01	PID3	±0.01	2	Air	0.26	0.2	0.06	-	
F32-ME	9 162 632	-35 +200	0.01	PID3	±0.01	2	Air	0.45	0.39	0.15	-	
FN32-ME	9 162 632N	-35 +200	0.01	PID2	±0.01	2	Air	0.45	0.39	0.15	-	
F33-ME	9 162 633	-30 +200	0.01	PID3	±0.01	2	Air	0.5	0.32	0.12	-	
F34-ME	9 162 634	-30 +150	0.01	PID3	±0.01	2	Air	0.45	0.32	0.14	-	
FP40-ME	9 162 640	-40 +200	0.01	PID3	±0.01	2	Air	0.68	0.5	0.32	0.04	
FP50-ME	9 162 650	-50 +200	0.01	PID3	±0.01	2	Air	0.9	0.8	0.5	0.16	
FPW50-ME	9 162 651	-50 +200	0.01	PID3	±0.01	2	Water	0.9	0.8	0.5	0.16	
F25-HE	9 212 625	-28 +200	0.01	ICC	±0.01	2	Air	0.26	0.2	0.06	-	
FN25-HE	9 212 625N	-28 +200	0.01	ICC	±0.01	2	Air	0.26	0.2	0.06	-	
F32-HE	9 212 632	-35 +200	0.01	ICC	±0.01	2	Air	0.45	0.39	0.15	-	
FN32-HE	9 212 632N	-35 +200	0.01	ICC	±0.01	2	Air	0.45	0.39	0.15	-	
F34-HE	9 212 634	-30 +150	0.01	ICC	±0.01	2	Air	0.45	0.32	0.14	-	
FP40-HE	9 212 640	-40 +200	0.01	ICC	±0.01	2	Air	0.68	0.5	0.32	0.04	
FP50-HE	9 212 650	-50 +200	0.01	ICC	±0.01	2	Air	0.9	0.8	0.5	0.16	
FPW50-HE	9 212 651	-50 +200	0.01	ICC	±0.01	2	Water	0.9	0.8	0.5	0.16	
F25-HL	9 312 625	-28 +200	0.01	ICC	±0.01	2	Air	0.26	0.2	0.06	-	
FN25-HL	9 312 625N	-28 +200	0.01	ICC	±0.01	2	Air	0.26	0.2	0.06	-	
F32-HL	9 312 632	-35 +200	0.01	ICC	±0.01	2	Air	0.45	0.39	0.15	-	
FN32-HL	9 312 632N	-35 +200	0.01	ICC	±0.01	2	Air	0.45	0.39	0.15	-	
F33-HL	9 312 633	-30 +200	0.01	ICC	±0.01	2	Air	0.5	0.32	0.12	-	
FP35-HL	9 312 618	-35 +150	0.01	ICC	±0.01	2	Air	0.45	0.39	0.15	-	
FP40-HL	9 312 640	-40 +200	0.01	ICC	±0.01	2	Air	0.68	0.5	0.32	0.04	
FP50-HL	9 312 650	-50 +200	0.01	ICC	±0.01	2	Air	0.9	0.8	0.5	0.16	
FPW50-HL	9 312 651	-50 +200	0.01	ICC	±0.01	2	Water	0.9	0.8	0.5	0.16	
CF30	9 400 330	-30 +150	0.1	PID1	±0.03	2	Air	0.32	0.25	0.15	-	
CF40	9 400 340	-40 +150	0.1	PID1	±0.03	2	Air	0.47	0.4	0.28	-	
CF31	9 400 331	-30 +200	0.01	ICC	±0.02	2	Air	0.32	0.25	0.15	-	
CF41	9 400 341	-40 +200	0.01	ICC	±0.02	2	Air	0.47	0.4	0.28	-	

33

Information regarding used refrigerants can be found at www.julabo.com



Model	Weight net	Dimensions W×L×H cm	Power requirement	Classifica- tion acc. to	Filling volume	Bath opening/ Bath depth	Barbed fittings	Pump connection	Pump capacity		
				DIN 12876-1		W x L/D	Ø	thread (male)	Flow rate	Suction	Pressure
	kg	cm	V/Hz/A		liters	cm	ID		l/min	bar	bar
F12-MA	23	$20 \times 36 \times 56$	230/50/11	III (FL)	4.5	13×15/13	8/10 mm	M10×1	11-16		0.23-0.45
F25-MA	31	23×42×61	230/50/12	III (FL)	4.5	12×14/14	8/10 mm	M10×1	11-16	-	0.23-0.45
FN25-M	32	23×50×61	230/50/12	III (FL)	4.5	12×14/14	8/10 mm	M10×1	11-16	-	0.23-0.45
F32-MA	37	31×42×64	230/50-60/13	III (FL)	8	18×12/15	8/10 mm	M10×1	11-16	-	0.23-0.45
FN32-M	38	$31 \times 50 \times 64$	230/50/12	III (FL)	8	18×12/15	8/10 mm	M10×1	11-16	-	0.23-0.45
F33-MA	44	$36 \times 46 \times 69$	230/50/12	III (FL)	16	23×14/20	8/10 mm	M10×1	11-16	-	0.23-0.45
F34-MA	42	38×58×62	230/50/12	III (FL)	20	24×30/15	8/10 mm	M10×1	11-16	-	0.23-0.45
FP35-M/	37	31×42×64	230/50/12	III (FL)	2.5	18×12/-	8/10 mm	M10×1	11-16	-	0.23-0.45
FP40-M/	48	$37 \times 46 \times 69$	230/50/13	III (FL)	16	23×14/20	8/10 mm	M10×1	11-16	-	0.23-0.45
FP50-M/	55	$42 \times 49 \times 70$	230/50/14	III (FL)	8	18×12/15	8/10 mm	M10×1	11-16	-	0.23-0.45
FPW50-I	55	$42 \times 49 \times 70$	230/50/14	III (FL)	8	18×12/15	8/10 mm	M10×1	11-16	-	0.23-0.45
F25-ME	31	23×42×61	230/50/12	III (FL)	4.5	12×14/14	8/10 mm	M10×1	11-16	-	0.23-0.45
FN25-M	32	$23 \times 50 \times 61$	230/50/12	III (FL)	4.5	12×14/14	8/10 mm	M10×1	11-16	-	0.23-0.45
F26-ME	31	42×42×42	230/50/12	III (FL)	4.5	12×14/14	8/10 mm	M10×1	11-16	-	0.23-0.45
F32-ME	37	31×42×64	230/50-60/13	III (FL)	8	18×12/15	8/10 mm	M10×1	11-16	-	0.23-0.45
FN32-M	38	$31 \times 50 \times 64$	230/50/12	III (FL)	8	18×12/15	8/10 mm	M10×1	11-16	-	0.23-0.45
F33-ME	44	$36 \times 46 \times 69$	230/50/12	III (FL)	16	23×14/20	8/10 mm	M10×1	11-16	-	0.23-0.45
F34-ME	42	38×58×62	230/50/12	III (FL)	20	24×30/15	8/10 mm	M10×1	11-16	-	0.23-0.45
FP40-M	48	37 × 46 × 69	230/50/13	III (FL)	16	23×14/20	8/10 mm	M10×1	11-16	-	0.23-0.45
FP50-M	55	$42 \times 49 \times 70$	230/50/14	III (FL)	8	18×12/15	8/10 mm	M10×1	11-16	-	0.23-0.45
FPW50-	55	$42 \times 49 \times 70$	230/50/14	III (FL)	8	18×12/15	8/10 mm	M10×1	11-16	-	0.23-0.45
F25-HE	32	$23 \times 42 \times 64$	230/50/12	III (FL)	4.5	12×14/14	8/12 mm	M16×1	22-26	0.2-0.4	0.4-0.7
FN25-HI	33	$23 \times 50 \times 64$	230/50/12	III (FL)	4.5	12×14/14	8/12 mm	M16×1	22-26	0.2-0.4	0.4-0.7
F32-HE	38	31×42×66	230/50-60/12	III (FL)	8	18×12/15	8/12 mm	M16×1	22-26	0.2-0.4	0.4-0.7
FN32-HI	39	31×50×66	230/50/12	III (FL)	8	18×12/15	8/12 mm	M16×1	22-26	0.2-0.4	0.4-0.7
F34-HE	44	38×58×64	230/50/12	III (FL)	20	24×30/15	8/12 mm	M16×1	22-26	0.2-0.4	0.4 -0.7
FP40-HE	49	37×46×71	230/50/13	III (FL)	16	23×14/20	8/12 mm	M16×1	22-26	0.2-0.4	0.4-0.7
FP50-HE	57	42×49×72	230/50/14	III (FL)	8	18×12/15	8/12 mm	M16×1	22-26	0.2-0.4	0.4-0.7
FPW50-	57	42×49×72	230/50/14	III (FL)	8	18×12/15	8/12 mm	M16×1	22-26	0.2-0.4	0.4-0.7
F25-HL	32	23×42×64	230/50/12	III (FL)	4.5	12×14/14	8/12 mm	M16×1	22-26	0.2-0.4	0.4-0.7
FN25-HL	33	23×50×64	230/50/12	III (FL)	4.5	12×14/14	8/12 mm	M16×1	22-26	0.2-0.4	0.4-0.7
F32-HL	38	31×42×66	230/50-60/12	III (FL)	8	18×12/15	8/12 mm	M16×1	22-26	0.2-0.4	0.4-0.7
FN32-HI	39	31×50×66	230/50/12	III (FL)	8	18×12/15	8/12 mm	M16×1	22-26	0.2-0.4	0.4-0.7
F33-HL	45	36×46×71	230/50/12	III (FL)	16	23×14/20	8/12 mm	M16×1	22-26	0.2-0.4	0.4-0.7
FP35-HL	38	31×42×66	230/50/12	III (FL)	2.5	18×12/-	8/12 mm	M16×1	22-26	0.2-0.4	0.4-0.7
FP40-HL	49	37×46×71	230/50/13	III (FL)	16	23×14/20	8/12 mm	M16×1	22-26	0.2-0.4	0.4-0.7
FP50-HL	57	42×49×72	230/50/14	III (FL)	8	18×12/15	8/12 mm	M16×1	22-26	0.2-0.4	0.4 -0.7
FPW50-	57	42×49×72	230/50/14	III (FL)	8	18×12/15	8/12 mm	M16×1	22-26	0.2-0.4	0.4 -0.7
CF30	35	24×46×40	230/50/10	III (FL)	3.5	16×3/14	8/12 mm	M16×1	15	-	0.35
CF40	41	28 × 46 × 46	230/50/12	III (FL)	5.5	19×3/19	8/12 mm	M16×1	15		0.35
CF31	36	24 × 46 × 40	230/50/12	III (FL)	3.5	16×3/14	8/12 mm	M16×1	22-26	0.2-0.4	0.4-0.7
CF41	42	28 × 46 × 46	230/50/13	III (FL)	5.5	19×3/19	8/12 mm	M16×1		0.2-0.4	0.4-0.7

R

e

Technical Specifications

Ultra-Low Refrigerated Circulators

Model	Order No.	Working temperature	Setting/ display	Temperature control	Temp stability	Heat. cap.	Cooling of refrigerant	(Bath	ig capac fluid: etl	nanol)			
		range	resolution				unit	+20 °	C 0°C	-20 °C	-40 °C	-60° C	-80°C
		°C	°C		°C	kW		kW	kW	kW	kW	kW	kW
F70-ME	9 162 670	-70 +100	0.01	PID3	±0.02	1.3	Air	0.34	0.22	0.17	0.13	0.07	-
F81-ME	9 162 681	-81 +100	0.01	PID3	±0.02	1.3	Air	0.45	0.38	0.36	0.32	0.27	0.07
FP89-ME	9 162 689	-90 +100	0.01	PID3	±0.02	1.3	Air	1.0	0.92	0.88	0.75	0.58	0.2
FP51-SL	9 352 751	-51 +200	0.01	ICC	±0.05	3	Air	2.0	1.5	1.0	0.26	-	-
FP52-SL	9 352 752	-60 +100	0.01	ICC	±0.05	3	Air	3.0	2.8	1.6	0.65	0.1	-
FP55-SL	9 352 755	-60 +100	0.01	ICC	±0.05	3	Air	5.2	4.1	2.2	0.70	0.13	-
F81-HL	9 312 681	-81 +100	0.01	ICC	±0.02	1.3	Air	0.45	0.38	0.36	0.32	0.27	0.07
FP89-HL	9 312 689	-90 +100	0.01	ICC	±0.02	1.3	Air	1.0	0.92	0.88	0.75	0.58	0.20
FP90-SL	9 352 790	-90 +100	0.01	ICC	±0.05	3	Air	1.8	1.7	1.6	1.35	0.75	0.15
FPW52-SL	9 352 753	-60 +100	0.01	ICC	±0.05	3	Water	3.0	2.8	1.6	0.65	0.1	-
FPW55-SL	9 352 756	-60 +100	0.01	ICC	±0.05	3	Water	5.5	4.1	2.2	1.0	0.13	-
FPW90-SL	9 352 791	-90 +100	0.01	ICC	±0.05	3	Water	1.8	1.7	1.6	1.35	0.75	0.15
FPW91-SL	9 352 793	-91 +100	0.01	ICC	±0.2	3	Water	4.5	4.1	3.7	3.1	2.0	0.75
FP52-SL	9 352 752N	-60 +100	0.01	ICC	±0.05	3	Air	3.0	2.8	1.6	0.65	0.1	-
FP55-SL	9 352 755N	-60 +100	0.01	ICC	±0.05	3	Air	5.2	4.1	2.2	0.7	0.13	-
FP52-SL	9 352 752N150	-60 +150	0.01	ICC	±0.05	3	Air	3.0	2.8	1.6	0.65	0.1	-
FP55-SL	9 352 755N150	-60 +150	0.01	ICC	±0.05	3	Air	5.2	4.1	2.2	0.7	0.13	-
FPW52-SL	9 352 753N	-60 +100	0.01	ICC	±0.05	3	Water	3.0	2.8	1.6	0.65	0.1	-
FPW55-SL	9 352 756N	-60 +100	0.01	ICC	±0.05	3	Water	5.5	4.1	2.2	1.0	0.13	-
FPW52-SL	9 352 753N150	-60 +150	0.01	ICC	±0.05	3	Water	3.0	2.8	1.6	0.65	0.1	-
FPW55-SL	9 352 756N150	-60 +150	0.01	ICC	±0.05	3	Water	5.5	4.1	2.2	1.0	0.13	-
FP90-SL	9 352 790N	-90 +100	0.01	ICC	±0.05	3	Air	1.8	1.7	1.6	1.35	0.75	0.15
F95-SL	9 352 795N	-95 0	0.01	ICC	±0.05	3	Air	-	1.7	1.5	1.3	1.1	0.36
FP90-SL	9 352 790N150	-90 +150	0.01	ICC	±0.05	3	Air	1.8	1.7	1.6	1.35	0.75	0.15
FPW90-SL	9 352 791N	-90 +100	0.01	ICC	±0.05	3	Water	1.8	1.7	1.6	1.35	0.75	0.15
FPW91-SL	9 352 793N	-91 +100	0.01	ICC	±0.2	3	Water	4.5	4.1	3.7	3.1	2.0	0.75
FW95-SL	9 352 796N	-95 0	0.01	ICC	±0.05	3	Water	-	1.7	1.5	1.3	1.1	0.36
FPW90-SL	9 352 791N150	-90 +150	0.01	ICC	±0.05	3	Water	1.8	1.7	1.6	1.35	0.75	0.15

33

Information regarding used refrigerants can be found at www.julabo.com



64

Pump cap	acity		Pump	Barbed	Bath opening/	Filling	Classification	Power	Dimensions	Weight net	Model
Pressure	Suction	Flow rate	connection thread (male)	fittings Ø	Bath depth W×L/D	volume	acc. to DIN 12876-1	requirement	W×L×H cm	net	
bar	bar	l/min		ID	cm	liters		V/Hz/A	cm	kg	
0.23-0.45	-	11-16	M16×1	812 mm	12×12/13	4.5	III (FL)	230/50/14	42×54×71	63	F70-ME
0.23-0.45	-	11-16	M16×1	8/12 mm	13×15/16	6.5	III (FL)	230/50-60/16	50 × 58 × 88	86	F81-ME
0.23-0.45	-	11-16	M16×1	8/12 mm	13×15/16	8	III (FL)	230/50/14	55×60×90	133	FP89-ME
0.4-0.7	0.2-0.4	22-26	M16×1	8/12 mm	18×12/20	11	III (FL)	3×400/50/14	46×55×89	90	FP51-SL
0.4-0.7	0.2-0.4	22-26	M16×1	8/12 mm	28×23/22	24	III (FL)	3×400 / 50 / 19	59×76×116	156	FP52-SL
0.4-0.7	0.2-0.4	22-26	M16×1	8/12 mm	28×23/22	27	III (FL)	3×400/50/20	85×76×116	182	FP55-SL
0.4-0.7	0.2-0.4	22-26	M16×1	8/12 mm	13×15/16	6.5	III (FL)	230/50-60/16	50 × 58 × 89	88	F81-HL
0.4-0.7	0.2-0.4	22-26	M16×1	8/12 mm	13×15/16	8	III (FL)	230/50/14	55×60×92	135	FP89-HL
0.4-0.7	0.2-0.4	22-26	M16×1	8/12 mm	28×23/22	22	III (FL)	3×400/50/22	59×76×116	195	FP90-SL
0.4-0.7	0.2-0.4	22-26	M16×1	8/12 mm	28×23/22	24	III (FL)	3×400/50/21	59×76×116	153	FPW52-SL
0.4-0.7	0.2-0.4	22-26	M16×1	8/12 mm	28×23/22	27	III (FL)	3×400/50/20	59×76×116	146	FPW55-SL
0.4-0.7	0.2-0.4	22-26	M16×1	8/12 mm	28×23/22	22	III (FL)	3×400/50/22	59×76×116	188	FPW90-SL
0.4-0.7	0.2-0.4	22-26	M16×1	8/12 mm	28×23/22	22	III (FL)	3×400/50/32	85×76×116	296	FPW91-SL
0.4-0.7	0.2-0.4	22-26	M16×1	8/12 mm	Filling port	24	III (FL)	3×400/50/19	59×76×116	156	FP52-SL
0.4-0.7	0.2-0.4	22-26	M16×1	8/12 mm	Filling port	27	III (FL)	3×400/50/20	85×76×116	182	FP55-SL
0.4-0.7	0.2-0.4	22-26	M16×1	8/12 mm	Filling port	24	III (FL)	3×400/50/19	59×76×116	156	FP52-SL
0.4-0.7	0.2-0.4	22-26	M16×1	8/12 mm	Filling port	27	III (FL)	3×400/50/20	85×76×116	182	FP55-SL
0.4-0.7	0.2-0.4	22-26	M16×1	8/12 mm	Filling port	24	III (FL)	3×400/50/21	59×76×116	153	FPW52-SL
0.4-0.7	0.2-0.4	22-26	M16×1	8/12 mm	Filling port	27	III (FL)	3×400/50/20	59×76×116	146	FPW55-SL
0.4-0.7	0.2-0.4	22-26	M16×1	8/12 mm	Filling port	24	III (FL)	3×400/50/21	59×76×116	153	FPW52-SL
0.4-0.7	0.2-0.4	22-26	M16×1	8/12 mm	Filling port	27	III (FL)	3×400/50/20	59×76×116	146	FPW55-SL
0.4-0.7	0.2-0.4	22-26	M16×1	8/12 mm	Filling port	22	III (FL)	3×400/50/22	59×76×116	195	FP90-SL
0.4-0.7	0.2-0.4	22-26	M16×1	8/12 mm	Filling port	22	III (FL)	3×400/50/24	59×76×116	201	F95-SL
0.4-0.7	0.2-0.4	22-26	M16×1	8/12 mm	Filling port	22	III (FL)	3×400/50/22	59×76×116	195	FP90-SL
0.4-0.7	0.2-0.4	22-26	M16×1	8/12 mm	Filling port	22	III (FL)	3×400/50/22	59×76×116	188	FPW90-SL
0.4-0.7	0.2-0.4	22-26	M16×1	8/12 mm	Filling port	22	III (FL)	3×400/50/32	85×76×116	296	FPW91-SL
0.4-0.7	0.2-0.4	22-26	M16×1	8/12 mm	Filling port	22	III (FL)	3×400/50/24	59×76×116	198	FW95-SL
0.4-0.7	0.2-0.4	22-26	M16×1	8/12 mm	Filling port	22	III (FL)	3×400/50/22	59×76×116	188	FPW90-SL

0

×.

ð

R

0

000

E

Technical Specifications

Heating Immersion Circulators | Bridge Mounted Circulator

Model Order No.		Working temperature	Setting/ display	Temperature control	Temperature stability	Heating capacity	Pump capac	Pump capacity		
		range	resolution	control	stasinty	cupacity	Pressure	Suction	Flow rate	
		°C	°C		°C	kW	bar	bar	l/min.	
MA	9 153 000	+20 +200	0.01/0.1	PID2	±0.01	2	0.23 - 0.45	-	11 - 16	
ME	9 162 000	+20 +200	0.01	PID3	±0.01	2	0.23 - 0.45	-	11 - 16	
SE-Z	9 252 218	+20 +300	0.01	ICC	±0.01	3	0.4 - 0.7	0.2 - 0.4	22 - 26	

Heating Circulators

Model	Order No.	Working temperature	Setting/ display	Temperature control	Temperature stability	Heating capacity	Pump capaci	ty	
		range	resolution	control	stability	capacity	Pressure	Suction	Flow rate
		°C	°C		°C	kW	bar	bar	l/min.
MA-4	9 153 504	+20 +200	0.01/0.1	PID2	±0.01	2	0.23 - 0.45	-	11 - 16
MA-6	9 153 506	+20 +200	0.01/0.1	PID2	±0.01	2	0.23 - 0.45	-	11 - 16
MA-12	9 153 512	+20 +200	0.01/0.1	PID2	±0.01	2	0.23 - 0.45	-	11 - 16
MA-26	9 153 526	+20 +200	0.01/0.1	PID2	±0.01	2	0.23 - 0.45	-	11 - 16
ME-4	9 162 504	+20 +200	0.01	PID3	±0.01	2	0.23 - 0.45	-	11 - 16
ME-6	9 162 506	+20 +200	0.01	PID3	±0.01	2	0.23 - 0.45	-	11 - 16
ME-12	9 162 512	+20 +200	0.01	PID3	±0.01	2	0.23 - 0.45	-	11 - 16
ME-26	9 162 526	+20 +200	0.01	PID3	±0.01	2	0.23 - 0.45	-	11 - 16
HE-4	9 212 504	+20 +250	0.01	ICC	±0.01	2	0.4 - 0.7	0.2 - 0.4	22 - 26
SE-6	9 252 506	+20 +300	0.01	ICC	±0.01	3	0.4 - 0.7	0.2 - 0.4	22 - 26
SE-12	9 252 512	+20 +300	0.01	ICC	±0.01	3	0.4 - 0.7	0.2 - 0.4	22 - 26
SE-26	9 252 526	+20 +300	0.01	ICC	±0.01	3	0.4 - 0.7	0.2 - 0.4	22 - 26
HL-4	9 312 504	+20 +250	0.01	ICC	±0.01	2	0.4 - 0.7	0.2 - 0.4	22 - 26
SL-6	9 352 506	+20 +300	0.01	ICC	±0.01	3	0.4 - 0.7	0.2 - 0.4	22 - 26
SL-12	9 352 512	+20 +300	0.01	ICC	±0.01	3	0.4 - 0.7	0.2 - 0.4	22 - 26
SL-26	9 352 526	+20 +300	0.01	ICC	±0.01	3	0.4 - 0.7	0.2 - 0.4	22 - 26

20



Pump connection thread (male)	Barbed fittings	Immersion depth	Classification according to DIN 12876-1	Power requirement	Dimensions W×L×H cm	Weight net	Model
	Ø	cm		V/Hz/A	cm	kg	
-	-	8 - 14.5	III (FL)	230/50-60/9	13 × 15 × 33	4	MA
-	-	8 - 14.5	III (FL)	230/50-60/9	13 × 15 × 33	4	ME
M16x1	8/12 mm	12 - 19	III (FL)	230/50-60/13	$32 \times 17 \times 40$	8	SE-Z

64

Pump connection thread (male)	Barbed fittings	Bath opening/ Bath depth W ×L/D	Filling volume	Cooling coil	Bath cover	Classification according to DIN 12876-1	Power requirement	Dimen- sions W×L×H cm	Weight net	Model
	Ø	cm	liters				V / Hz / A	cm	kg	
M10×1	8/10 mm	13 ×15/15	4.5	Integrated	Integrated	III (FL)	230/50-60/9	21×42×38	9.6	MA-4
M10×1	8/10 mm	13 ×15/20	6	Integrated	Integrated	III (FL)	230/50-60/9	21 × 43 × 42	12.5	MA-6
M10×1	8/10 mm	22 ×15/20	12	Integrated	Integrated	III (FL)	230/50-60/9	30 × 43 × 45	13	MA-12
M10×1	8/10 mm	22 ×30/20	26	Integrated	Integrated	III (FL)	230/50-60/9	36×61×45	26	MA-26
M10×1	8/10 mm	13 ×15/15	4.5	Integrated	Integrated	III (FL)	230/50-60/9	21 × 42 × 38	9.6	ME-4
M10×1	8/10 mm	13 ×15/20	6	Integrated	Integrated	III (FL)	230/50-60/9	$21 \times 43 \times 42$	12.5	ME-6
M10×1	8/10 mm	22 ×15/20	12	Integrated	Integrated	III (FL)	230/50-60/9	$30 \times 43 \times 45$	13	ME-12
M10×1	8/10 mm	22 ×30/20	26	Integrated	Integrated	III (FL)	230/50-60/9	36×61×45	26	ME-26
M16×1	8/12 mm	13 ×15/15	4.5	Integrated	Integrated	III (FL)	230/50-60/9	$21 \times 42 \times 40$	11	HE-4
M16×1	8/12 mm	13 ×15/20	6	Integrated	Integrated	III (FL)	230/50-60/13	$21 \times 43 \times 44$	13.5	SE-6
M16×1	8/12 mm	22 ×15/20	12	Integrated	Integrated	III (FL)	230/50-60/13	$30 \times 43 \times 47$	14	SE-12
M16×1	8/12 mm	22 × 30/20	26	Integrated	Integrated	III (FL)	230/50-60/13	36×61×47	27	SE-26
M16×1	8/12 mm	13 ×15/15	4.5	Integrated	Integrated	III (FL)	230/50-60/9	$21 \times 42 \times 40$	11	HL-4
M16×1	8/12 mm	13 ×15/20	6	Integrated	Integrated	III (FL)	230/50-60/13	$21 \times 43 \times 44$	13.5	SL-6
M16×1	8/12 mm	22 ×15/20	12	Integrated	Integrated	III (FL)	230/50-60/13	$30 \times 43 \times 47$	14	SL-12
M16×1	8/12 mm	22 ×30/20	26	Integrated	Integrated	III (FL)	230/50-60/13	36×61×47	27	SL-26

x

R

e

E

. 1

Voltage Options/Heating Capacity

Refrigerated Heating Circulators

Model	Order No.	Available voltage option	s/heating capacity kW	I		
		230 V 50 Hz	230 V 60 Hz	230 V 50-60 Hz	115 V 60 Hz	100 V 50-60 Hz
F12-MA	9 153 612	2.0	2.0		1.0	0.8
F25-MA	9 153 625	2.0		2.0	1.0	0.8
FN25-MA	9 153 625N	2.0				
F32-MA	9 153 632			2.0	1.0	0.8
FN32-MA	9 153 632N	2.0				
F33-MA	9 153 633	2.0	2.0		1.0	0.8
F34-MA	9 153 634	2.0	2.0		1.0	
FP35-MA	9 153 618	2.0			1.0	0.8
FP40-MA	9 153 640	2.0	2.0			
FP50-MA	9 153 650	2.0	2.0			
FPW50-MA	9 153 651	2.0	2.0			
F25-ME	9 162 625	2.0		2.0	1.0	0.8
FN25-ME	9 162 625N	2.0				
F26-ME	9 162 626	2.0			1.0	0.8
F32-ME	9 162 632			2.0	1.0	0.8
FN32-ME	9 162 632N	2.0				
F33-ME	9 162 633	2.0	2.0		1.0	0.8
F34-ME	9 162 634	2.0	2.0		1.0	
FP40-ME	9 162 640	2.0	2.0			
FP50-ME	9 162 650	2.0	2.0			
FPW50-ME	9 162 651	2.0	2.0			
F25-HE	9 212 625	2.0		2.0	1.0	0.8
FN25-HE	9 212 625N	2.0				
F32-HE	9 212 632			2.0	1.0	0.8
FN32-HE	9 212 632N	2.0				
F34-HE	9 212 634	2.0	2.0		1.0	
FP40-HE	9 212 640	2.0	2.0			
FP50-HE	9 212 650	2.0	2.0			
FPW50-HE	9 212 651	2.0	2.0			
F25-HL	9 312 625	2.0		2.0	1.0	0.8
FN25-HL	9 312 625N	2.0				
F32-HL	9 312 632			2.0	1.0	0.8
FN32-HL	9 312 625N	2.0				
F33-HL	9 312 633	2.0	2.0		1.0	0.8
FP35-HL	9 312 618	2.0			1.0	0.8
FP40-HL	9 312 640	2.0	2.0			
FP50-HL	9 312 650	2.0	2.0			
FPW50-HL	9 312 651	2.0	2.0			

Cryo-Compact Circulators

Model	Order No.	Available voltage options/heating cap	Available voltage options/heating capacity kW							
		230 V 50 Hz	230 V 60 Hz	115 V 60 Hz						
CF30	9 400 330	2.0	2.0	1.0						
CF31	9 400 331	2.0	2.0	1.0						
CF40	9 400 340	2.0	2.0	1.0						
CF41	9 400 341	2.0	2.0	1.0						



Ultra-Low Refrigerated Circulators

Model	Order No.	Available voltage o	ptions/heating cap	acity kW			
		230 V 50 Hz	230 V 60 Hz	230 V 50-60 Hz	3 x 230 V 50 Hz	3 x 400 V 50 Hz	3 x 230 V 60 Hz
F70-ME	9 162 670	1.3					
F81-ME	9 162 681			1.3			
FP89-ME	9 162 689	1.3	1.3				
FP51-SL	9 352 751				3.0	3.0	3.0
FP52-SL	9 352 752				3.0	3.0	3.0
FP55-SL	9 352 755					3.0	3.0
F81-HL	9 312 681			1.3			
FP89-HL	9 312 689	1.3	1.3				
FP90-SL	9 352 790				3.0	3.0	3.0
FPW52-SL	9 352 753				3.0	3.0	3.0
FPW55-SL	9 352 756					3.0	3.0
FPW90-SL	9 352 791				3.0	3.0	3.0
FPW91-SL	9 352 793					3.0	3.0
FP52-SL	9 352 752N				3.0	3.0	3.0
FP55-SL	9 352 755N					3.0	3.0
FP52-SL	9 352 752N150				3.0	3.0	3.0
FP55-SL	9 352 755N150					3.0	3.0
FPW52-SL	9 352 753N				3.0	3.0	3.0
FPW55-SL	9 352 756N					3.0	3.0
FPW52-SL	9 352 753N150				3.0	3.0	3.0
FPW55-SL	9 352 756N150					3.0	3.0
FP90-SL	9 352 790N				3.0	3.0	3.0
F95-SL	9 352 795N					3.0	3.0
FP90-SL	9 352 790N150				3.0	3.0	3.0
FPW90-SL	9 352 791N				3.0	3.0	3.0
FPW91-SL	9 352 793N					3.0	3.0
FW95-SL	9 352 796N					3.0	3.0
FPW90-SL	9 352 791N150				3.0	3.0	3.0

Heating Immersion Circulators | Bridge Mounted Circulator

Model	Order No.	Available voltage options/heating capacity kW								
		230 V 50 Hz			115 V 60 Hz	100-115 V 50-60 Hz	100 V 50-60 Hz			
MA	9 153 000			2.0		0.8 - 1.0				
ME	9 162 000			2.0		0.8 - 1.0				
SE-Z	9 252 218			3.0						

Open Heating Bath Circulators | Heating Circulators with Open Baths | Heating Circulators

Model	Order No.	Available voltage o	ptions/heating cap	acity kW			
		230 V 50 Hz	230 V 60 Hz	230 V 50-60 Hz	115 V 60 Hz	100-115 V 50-60 Hz	100 V 50-60 Hz
MA-4	9 153 504			2.0		0.8 - 1.0	
MA-6	9 153 506			2.0		0.8 - 1.0	
MA-12	9 153 512			2.0		0.8 - 1.0	
MA-26	9 153 526			2.0		0.8 - 1.0	
ME-4	9 162 504			2.0		0.8 - 1.0	
ME-6	9 162 506			2.0		0.8 - 1.0	
ME-12	9 162 512			2.0		0.8 - 1.0	
ME-26	9 162 526			2.0		0.8 - 1.0	
HE-4	9 212 504			2.0		0.8 - 1.0	
SE-6	9 252 506			3.0			
SE-12	9 252 512			3.0			
SE-26	9 252 526			3.0			
HL-4	9 312 504			2.0		0.8 - 1.0	
SL-6	9 352 506			3.0			
SL-12	9 352 512			3.0			
SL-26	9 352 526			3.0			

The **Juinbo** advantages at a glance.

JULABO temperature control – high-precision and speed

JULABO products include high-quality temperature control solutions to cover the temperature range from -95 °C to +400 °C.



Refrigerated Circulators

The JULABO refrigerated circulators are suitable for internal and external applications and can be used within the temperature range of -95 °C to +200 °C.



Water Baths and Shaking Water Baths

Water baths and shaking water baths from JULABO can be used for a variety of applications in the temperature range from +18 °C to +99.9 °C.



Heating Circulators

Heating circulators are available in various designs including Heating Immersion Circulators, Open Heating Bath Circulators, or Heating Circulators and cover the temperature range from +20 °C to +300 °C.



Additional Products

In addition, the JULABO product portfolio has equipment for special applications such as Calibration Baths, Visco Baths, Beer Forcing Test Bath, Immersion / Flow-Through Coolers, Temperature Controllers and Refrigerators for Chemicals.



Highly Dynamic Temperature Control Systems

The highly dynamic temperature control systems from JULABO can be used for demanding temperature applications ranging from -92 °C to +400 °C. The new PRESTO[®] line offers unique high performance specifications to meet these requirements.



Wireless Communication & Software Solutions

JULABO facilitates the automation of applications. The temperature control units can be comfortably controlled and monitored via PC.



Recirculating Coolers

JULABO recirculating coolers are highly efficient and therefore offer an environmentally friendly and economic alternative to tap water cooling in the range of -25 °C to +130 °C.



Accessories

The extensive range of accessories for all our instruments allows the flexible use of JULABO products in research and industry.

Comprehensive service and on-site support

JULABO takes pride in offering customers expert advice for pairing the proper JULABO temperature control solution to their specific application. JULABO service and support options include installation and calibration, equipment qualification documentation and application training. These invaluable services ensure customer confidence in the operation and maintenance of their JULABO unit.

Individual requirements - individual products

The wide range of JULABO offers a solution for almost any application. However, if a specific application needs more than a standard product is able to offer, the JULABO specialists will work out an individual solution with you.





JULABO. Quality.

Highest standards of quality for a long product life.



Green technology.

Deliberately engineered with environmentally friendly materials and technologies.



Satisfied customers.

11 subsidiaries and more than 100 partners worldwide guarantee fast and qualified JULABO support.



100% checked.

100 % testing. 100 % quality. Every JULABO product is shipped to customers after successful final inspection.



Quick start. Individual JULABO consultation and comprehensive manuals at your disposal.



Services 24/7. Around the clock availability. You can find suitable accessories, data sheets, manuals, case studies and more at www.julabo.com.



GERMAN Headquarters

JULABO GmbH Gerhard-Juchheim-Strasse 1 77960 Seelbach Germany

Tel. +49 (0) 7823 51-0 Fax +49 (0) 7823 24 91 info.de@julabo.com www.julabo.com

ITALY

JULABO Italia SRL www.julabo.com

UK

JULABO UK, Ltd. www.julabo.com

FRANCE

JULABO France SAS www.julabo.com

NETHERLANDS

JULABO Nederland B.V. www.julabo.com

NORTH AMERICA JULABO USA, Inc. www.julabo.us

JAPAN JULABO Japan Co., Ltd. www.julabo-japan.co.jp

KOREA JULABO Korea Co., Ltd. www.julabo-korea.co.kr

CHINA JULABO Technology (Beijing) Co., Ltd. www.julabo.com.cn LATIN AMERICA

JULABO Latin America www.julabo-latinamerica.com

SINGAPORE

JULABO Singapore Pte., Ltd. www.julabo.com

INDIA

JULABO India www.julabo.com

Plus more than 100 partner distributors worldwide